

Makel Smarthome Knx System in Residential Spaces
Makel Smarthome Knx System for Business Spaces

Makel Smarthome Knx System for Business Spaces

Makel Smarthome Knx System for Business Spaces

Makel Smarthome Knx System for Business Spaces

Makel Smarthome Knx System for Business Spaces

# **SMARTHOME**

**INTELLIGENT BUILDING AUTOMATION SYSTEMS** 








Everyday a new electronic device enters our lives. From home theatre systems to media players, from ventilation systems to car park lighting, many devices provide us conveniences while increasing energy consumption.

In offices, plazas, apartments, villas, hotels and all other living spaces it has become much easier to both use technology at the most superior level and keep energy costs under control.







# **MAKEL**







While energy efficiency is very important for a more livable world it is also the best solution in terms of your budget.

We at Makel produce solutions in which intelligence and appeal are provided together.

# at the point where aesthetic meets with intelligence...

Gathering separately used functions and with optimized energy usage, Makel Smart Building Technology gets high on global standards KNX Norms.



#### You Have the Control with Makel SmartHome System!

Now it so easy to control and manage illumination, heating, ventilation, security, measurement, timing, audio and video aquipments in your building. The system can be adjusted and modified at will. All system's functions can be managed remotely from the console, via internet and mobile phone. Everything is Possible with the Makel Smart Home System...





### globalize

KNX KNX... let this global standard adopted by more than 250 manufacturers worldwide make your life easier, too.

# no compliance issues All KNX products are certified by the KNX Association

and assured to be in compliance with its standards regardless of the manufacturer.

#### reduce costs

Energy is used efficiently with KNX based systems. This leads to lower energy consumptions and flexible budgets. Spend less, get more.



# work comfortably...

### MAKEL SMARTHOME KNX SYSTEM FOR BUSINESS SPACES

One of the highest priority requirements of our times is to use energy efficiently during business hours. Flexibility and efficient energy use are especially important in business buildings. By using the KNX smart building management systems, enable the efficient management of heat, lighting and energy to achieve significant reductions in consumption and therefore costs.

#### Let your office decide on its own sometimes.

Wouldn't be nice if your blinds open and shut and your heating system created the optimum atmosphere according to time, the amount of outdoor light and the hours you are at the office? It isn't a dream; it's reality with the Makel Smarthome System...

#### Is that all?

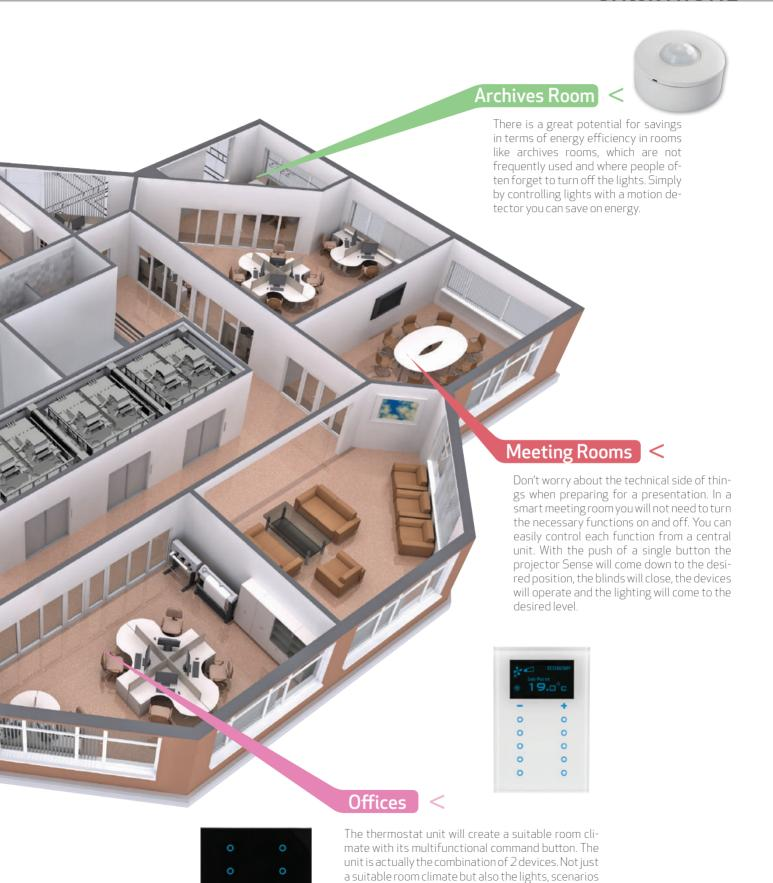
With only the push of a button you can bring your meeting-presentation rooms to a preset mode. You can adjust your distributable lighting according to the outdoor light



#### > Halls

Halls in the offices. They are heavily used spaces. Through the use of movement sensors, presence sensors and light sensors a variety of usage scenarios and alarm scenarios can be set to use energy efficiently and increase security at the same time.

#### **SMARTHOME**



and blinds can all be controlled individually with the multifunctional button. The motion sensor enables the lighting and temperature to be adjusted based

on whether or not anyone is in the room.

>11

# live comfortably...

### THE MAKEL SMARTHOME KNX SYSTEM IN RESIDENTIAL SPACES

You have worked hard enough at the office so when you come home, let the Makel Smart System do the work. Turning the lights on one by one and adjusting the room temperature is now the Makel Smart Home System's job. With only the touch of a button you can achieve the lighting, temperature and security you desire. If you wish the lights will turn off completely, the electrical blinds will come down, the temperature will go down to the minimum and the alarm will switch on when you leave your home. When you come home everything will return to the setting you want. The scenarios you can set easily enable you to live in your home with maximum comfort. Using the Touch-Sense Makel Smart Home Central Control Panel you can control your whole home from one point. In fact, if you wish, you can also do this using your mobile phone or the internet. Now your home is smart as well as beautiful...

#### > Bedroom



You can sleep comfortably thanks to KNX. Lights and blinds can easily be controlled by the use of the buttons. Through the use of different scenarios like "panic", all of the lights in the house can go on at once to increase security.



#### > Kitchen



Does a large portion of your day go by in the kitchen? You can take control of the whole house from a single point with the KNX compatible touch-Sense panel you can have installed in your kitchen.

Is that all?

For example, if you choose the "Someone is at Home Simulation" function while leaving the house, your home will appear occupied to deter burglars.

#### Entry and Hall

Do you usually come home in the evenings with your hands full?

If you want the lights to turn on automatically without putting down your load the internal space motion detector is just for you!


Also in the motion detector scenarios set according to daylight the lights will not go on when there is sufficient daylight.





# remote access

### YOU CONTROL YOUR BUILDING NO MATTER WHERE YOU ARE...



Thanks to remote access you can control the systems in your house even before you get home. Thus you can create the ambience of your home being occupied even when you are out.

If you want to be greeted with a warm house when you come home you can use your mobile phone to connect with the system to operate your heat at whatever temperature you wish and control the other climate settings (humidity, fan speed control, under floor heating, etc.) and later integrate these into your system.

You can connect to the system in your home via pc or iPad and activate any scenarios you wish.


No matter where you are you can control your building, due to the remote access via internet...





# securit

#### THE SECURITY OF YOUR HOME IS **RIGHT AT YOUR FINGER TIPS**



sufficient? Did you hear a concerning sound at night?

You can turn all the lights on at once by pressing a single button at your bedside. The more secure your building is the safer you will

Motion detectors may determine uninvited guests and deter them before they enter your home, the doors and windows can be equipped to sound off a warning and send an SMS if tampered with.

- Smoke detectors, heat detectors, flood detectors and gas leakage detectors can provide protection. Strategically placed cameras can enable you to watch your home or record images over the internet or your mobile phone.
- You can protect your home against burglary with motion detectors that are integrated with the building's automation system.
- Smarthome is a system that can warn you with water detectors in the event of water leakages when you are not home and any gas leakage, smoke and fire events and can activate a variety of scenarios to deal with these situations.
- Also the presence detectors that are integrated into the system will allow you to monitor presence activity in various parts of your home or office.













USE ENERGY EFFICIENTLY WITH SMARTHOME TO ACHIEVE A MORE LIVABLE WORLD AND HIGHER STANDARDS FOR LIFE



#### **Presence Detector**

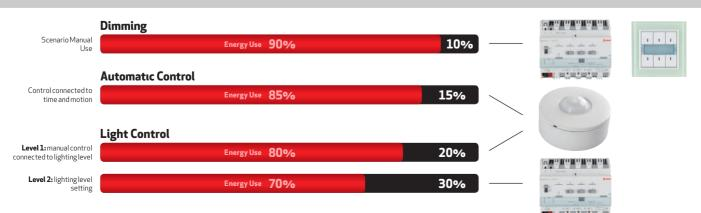
By detecting even the smallest motions in a setting, the presence detector can activate the desired scenarios and controls. By these means the system can set into motion any lighting, curtain, shutter, climate or multimedia controls as you wish when leaving or entering your home or office to provide a comfortable setting. Even if you don't move the presence detector knows you are there.



#### **Daylight Detector**

By detecting the level of light in an area this detector will convey information to the lighting system to make sure there is enough light. Thus the light level you wish to have in your home or office will be maintained at all times.

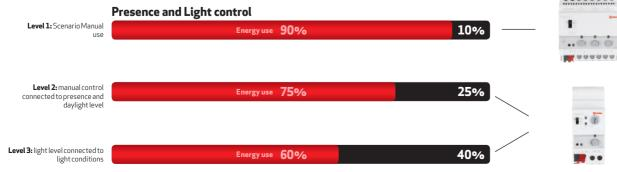
#### **ENERGY EFFICIENCY PERFORMANCE**



<14

#### **SMARTHOME**






>17

# lighting applications

# AUTOMATIC LIGHTING CONTROL BY MOTION AND LIGHT LEVEL




You can set your lighting automatically according to motion and the level of light in the room. For example on sunny days the light can be turned down and then turned up again to full capacity on cloudy days. In areas where no motion is detected the lights will not stay on unnecessarily providing energy efficiency.








#### AUTOMATIC LIGHTING CONTROL BY PRESENCE AND LIGHT LEVEL



With automatic lighting control by presence and light level create productive settings in areas like offices, workplaces, corridors, schools, restrooms, etc.

# security and air conditioning

#### PRESENCE DETECTION FOR THE SECURITY SYSTEM



Take your security system to the highest level with presence detectors. A signal will automatically be sent to the system when someone enters the space so that you can be aware of all entries.



#### **AIR CONDITIONING**

A very simple and productive solution to use air conditioning systems efficiently. When someone is working in the room the air conditioning operates and once they have left it turns off.

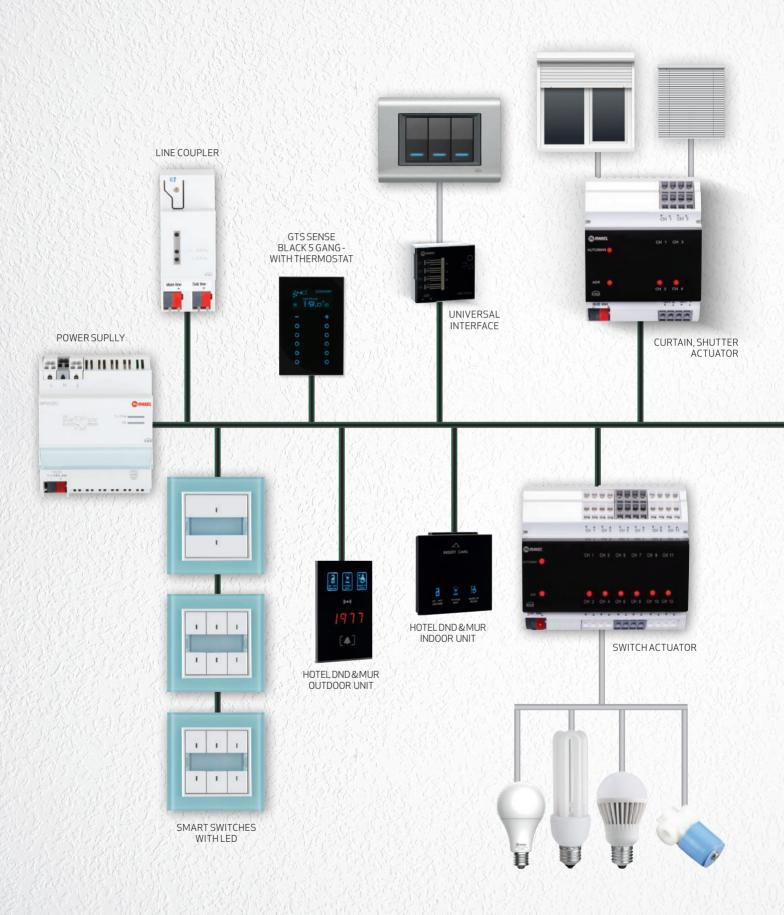
#### **ENERGY EFFICIENCY SOLUTIONS**



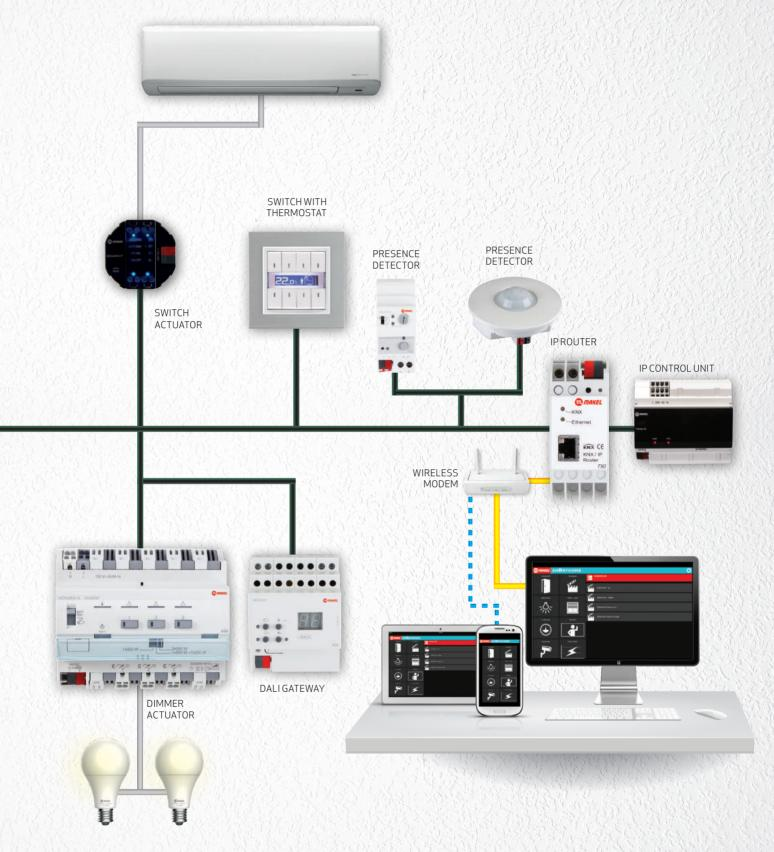
Curtain-light and air conditioning controls that are programmed with a switch and connected to a scenario are available.

The lighting, curtain and air conditioning controls can be adjusted automatically according to detector and thermostat data.

# knx diagram



#### SMARTHOME



2x2x0,8 KNX/EIB 2x0,75 LIYCY Wi-Fi / Cellular

### SMARTHOME Glass Touch Switch Sense Black



 ${\sf GTS}\,{\sf Sense}\,{\sf Black}\,{\sf 5}\,{\sf Gang-with}\,{\sf thermostat}$ 



GTS Sense Black 3 Gang - with thermostat



GTS Sense Black 1 Gang



GTS Sense Black 2 Gang



GTS Sense Black 3 Gang



GTS Sense Black 4 Gang



 ${\sf GTS}\,{\sf Sense}\,{\sf Black}\,{\sf 5}\,{\sf Gang-with}\,{\sf thermostat}$ 



GTS Sense Black 3 Gang - with thermostat



GTS Sense Black 1 Gang



GTS Sense Black 2 Gang



GTS Sense Black 3 Gang



GTS Sense Black 4 Gang

### SMARTHOME Glass Touch Switch Sense White




GTS Sense White 5 Gang - with thermostat




GTS Sense White 3 Gang - with thermostat




GTS Sense White 1 Gang



GTS Sense White 2 Gang



GTS Sense White 3 Gang



GTS Sense White 4 Gang



GTS Sense White 5 Gang - with thermostat



GTS Sense White 3 Gang - with thermostat



GTS Sense White 1 Gang



GTS Sense White 2 Gang



GTS Sense White 3 Gang



GTS Sense White 4 Gang

# smarthome Push Button Switch Metal




#### FRAME OPTIONS



New frames with classical elegance have arrived in the Metal Series to compliment your decor. Metal frames combined with the Smarthome products simultaneously provide beauty and intelligence throughout every corner of your home. For a durable, refined and select appearance there is definitely a Metal Series frame that is right for you. By providing impressive designs Makel Smarthome creates stylish alternatives with brand new materials, colors and key programs.

# SMARTHOME Push Button Switch Glass



#### FRAME OPTIONS




Nature stands before you in its purest and plainest form. The Smarthome products combined with Glass frames which accentuate light and the graceful colors of nature in your living spaces simultaneously provide beauty and intelligence throughout every corner of your home. It is easy to find the Glass frame option that best reflects you in your living spaces.


By providing impressive designs Makel Smarthome creates stylish alternatives with brand new materials, colors and switch options.

# SMARTHOME Push Button Switch Wood





#### FRAME OPTIONS



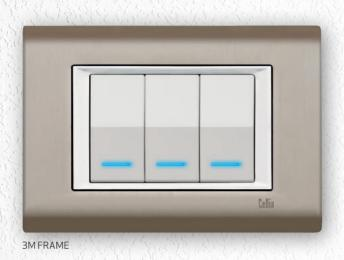


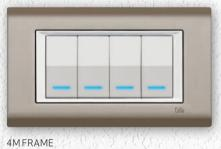
If touching nature gives you comfort... The Wood Series, with its natural, minimalist and distinctive approach is ready for your touch to compliment your decor.

Wood frames combined with the Smarthome products simultaneously provide beauty and intelligence throughout every corner of your home. With the serenity and complimenting texture of wood the Wood Series presents naturalness and technology together.

By providing impressive designs, Makel Smarthome creates stylish alternatives with brand new materials, colors and switch programs,

### SMARTHOME Push Button Switch Cellia Modular









#### FRAME OPTIONS



CHROME/BLACK



CHROME/SMOKE



MATT CHROME / BLACK



MATT CHROME/WHITE



SATIN/WHITE



SATIN/SMOKE



MATT GOLD/BLACK

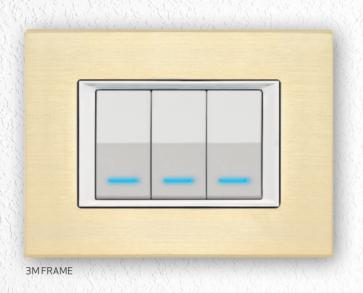


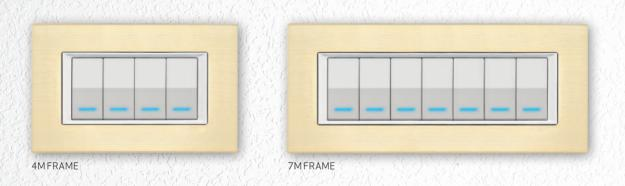
GOLD/BLACK



SMOKE/SMOKE

### SMARTHOME Push Button Switch Square Modular Metal





#### FRAME OPTIONS



METAL SILVER / BLACK



METAL SILVER / WHITE



DORE/BLACK



DORE/SMOKE



DORE/WHITE



BLACK/BLACK



BLACK/SMOKE



BLACK/WHITE



SATEN/BLACK




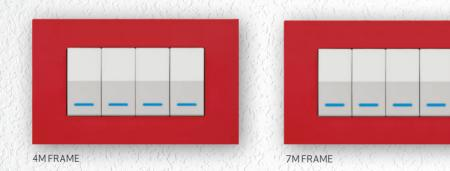
SATEN/FÜME



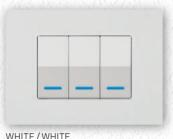
SATEN/WHITE

# SMARTHOME Push Button Switch Square Modular





#### FRAME OPTIONS



WHITE/WHITE



WHITE/BLACK



SILVER/SMOKE



SILVER/BLACK



P. BLACK / BLACK



P. BLACK / WHITE



A.MAROON/BLACK



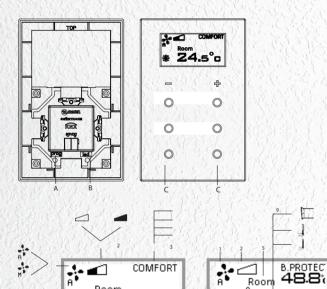
A.MAROON/CREAM



#### Glass Touch Thermostat with 6 Channel Switch, Square Black MTH1006-TL-KS

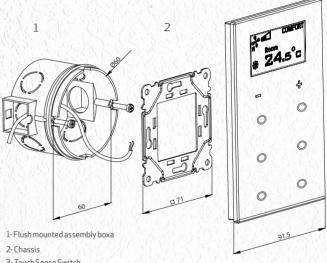
A-Programming button, B-Addressing display

C-Touch Sense buttons 1 and 8



**24.**3°c

The MAKEL KNX OLED Touch Sense with Thermostat, 6 Channel Switch, Multifunctional Sense MTH1006-TL thermostat regulates indoor temperature and provides control of other applications in different settings. This is a component of the Smarthome Building System.



3-Touch Sense Switch

ne ne ne ne ne ne

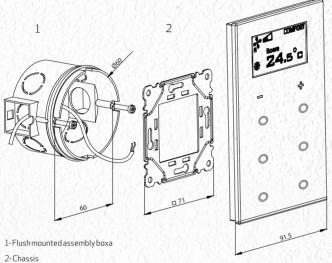
**OVERHEAT** 

- 1-Fan mode A(Auto), M (Manual)
- 2-Fan Speed
- $3-Thermostat \, mode \, \hbox{(Comfort, Standby, Protection)}$
- 4-Heating/Cooling Display
- 5-Set/indoor setting/outside display
- 6-Heat display
- 7-Message Field
- 8-Communication events field
- 9-Warning field

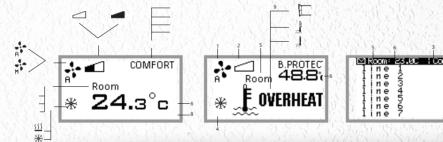
	Technical Features
Number of Inlets	6
Supply voltage	2130V DC KNX Bus
Dimensions ExBxY	91.5x141x28.8mm
Protection type	IP 21
Operation temperature	-20°C to +55°C
Storage Temperature	-20°C to +55°C
Connection	KNX bus connector
Connection voltage consumption	<10 mA
Standards	CENELEC EN 50090 and CEN EN 1332-1
Heating setting point adjustment range	-10→30°C
Cooling setting point adjustment range	10 <del>&gt;</del> 55°C
Internal sensor point measurement range	0→50℃
Temperature display range	-99.9→99.9℃

#### Glass Touch Thermostat with 6 Channel Switch, Square White MTH1006-TL-KB

The MAKEL KNX OLED Touch Sense with Thermostat, 6 Channel Switch, Multifunctional Sense MTH1006-TL thermostat regulates indoor temperature and provides control of other applications in different settings. This is a component of the Smarthome Building System.



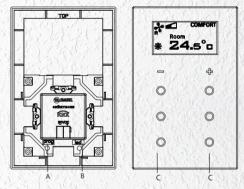






A-Programming button, B-Addressing display

C-Touch Sense buttons  $1\,\mathrm{and}\,8$ 



- 1-Fan mode A(Auto), M (Manual)
- 2-Fan Speed
- 3-Thermostat mode (Comfort, Standby, Protection)
- 4-Heating/Cooling Display
- 5-Set/indoor setting/outside display
- 6-Heat display
- 7-Message Field
- 8-Communication events field
- 9-Warning field

	Technical Features
Number of Inlets	6
Supply voltage	2130V DC KNX Bus
Dimensions E x B x Y	91.5x141x28.8mm
Protection type	IP 21
Operation temperature	-20°C to +55°C
Storage Temperature	-20°C to +55°C
Connection	KNX bus connector
Connection voltage consumption	<10 mA
Standards	CENELEC EN 50090 and CEN EN 1332-1
Heating setting point adjustment range	-10 <del>&gt;</del> 30℃
Cooling setting point adjustment range	10→55°C
Internal sensor point measurement range	0→50°C
Temperature display range	-99.9→99.9°C



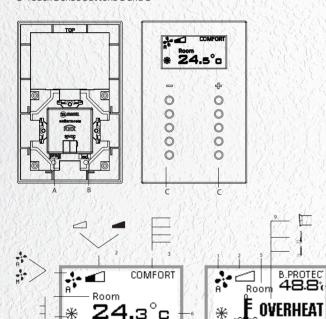
#### Glass Touch Thermostat with 10 Channel Switch, Square Black MTH1010-TL-KS

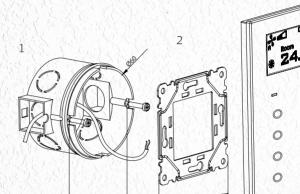
The MAKEL KNX OLED Touch Sense with Thermostat, 10 Channel Switch, Multifunctional Sense MTH1010-TL

thermostat regulates indoor temperature and provides control of other applications in different settings. This is a component

A-Programming button, B-Addressing display

C-Touch Sense buttons 1 and 8





of the Smarthome Building System.

- 1-Flush mounted assembly boxa
- 2-Chassis
- 3-Touch Sense Switch

ine ine ine ine ine ine



- 1-Fan mode A(Auto), M (Manual)
- 2-Fan Speed
- 3-Thermostatmode(Comfort, Standby, Protection)

0

0

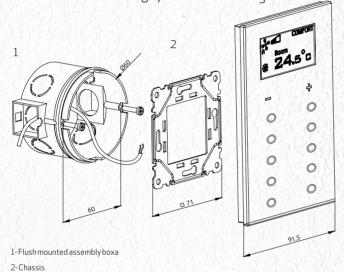
0

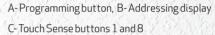
- 4-Heating/Cooling Display
- 5-Set/indoor setting/outside display
- 6-Heat display
- 7-Message Field
- 8-Communication events field
- 9-Warning field

	Technical Features
Number of Inlets	10
Supply voltage	2130V DC KNX Bus
Dimensions ExBxY	91.5x141x28.8mm
Protection type	IP 21
Operation temperature	-20°C to +55°C
Storage Temperature	-20°C to +55°C
Connection	KNX bus connector
Connection voltage consumption	<10 mA
Standards	CENELEC EN 50090 and CEN EN 1332-1
Heating setting point adjustment range	-10 <del>-&gt;</del> 30℃
Cooling setting point adjustment range	10 <del>&gt;</del> 55°C
Internal sensor point measurement range	0→50°C
Temperature display range	-99.9→99.9℃

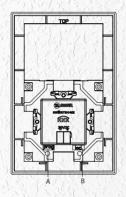
#### Glass Touch Thermostat with 10 Channel Switch, Square White MTH1010-TL-KB

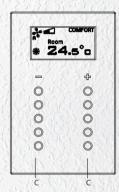
The MAKEL KNX OLED Touch Sense with Thermostat, 10 Channel Switch, Multifunctional Sense MTH1010-TL thermostat regulates indoor temperature and provides control of other applications in different settings. This is a component of the Smarthome Building System.





9.0°c





O

0

- 3- Touch Sense Switch
- COMFORT Room

  \* 24.3°C \* \* ...



- 1-Fan mode A(Auto), M (Manual)
- 2-Fan Speed
- 3-Thermostatmode (Comfort, Standby, Protection)
- 4-Heating/Cooling Display
- 5-Set/indoor setting/outside display
- 6-Heat display
- 7-Message Field
- 8-Communication events field
- 9-Warning field

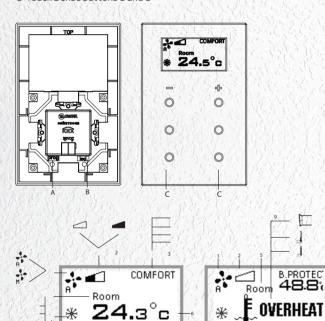
	Technical Features
Number of Inlets	10
Supply voltage	2130V DC KNX Bus
Dimensions ExBxY	91.5x141x28.8mm
Protection type	IP 21
Operation temperature	-20°C to +55°C
Storage Temperature	-20°C to +55°C
Connection	KNX bus connector
Connection voltage consumption	<10 mA
Standards	CENELEC EN 50090 and CEN EN 1332-1
Heating setting point adjustment range	-10 <del>→</del> 30°C
Cooling setting point adjustment range	10 <del>→</del> 55°C
Internal sensor point measurement range	0 <del>&gt;</del> 50°C
Temperature display range	-99.9→99.9°C



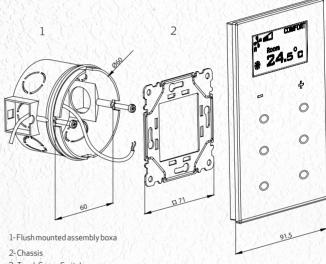
Glass Touch Thermostat with 6 Channel Switch, Oval Black MTH1006-TL-OS

A-Programming button, B-Addressing display

C-Touch Sense buttons 1 and 8



The MAKEL KNX OLED Touch Sense with Thermostat, 6 Channel Switch, Multifunctional Sense MTH1006-TL thermostat regulates indoor temperature and provides control of other applications in different settings. This is a component of the Smarthome Building System.

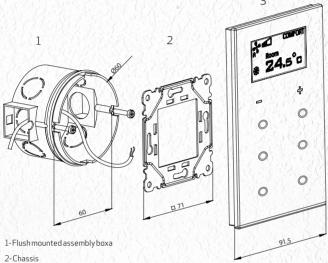


- 3-Touch Sense Switch
- 1-Fan mode A(Auto), M (Manual)
- 2-Fan Speed
  - $3-Thermostat \, mode \, (Comfort, Standby, Protection)$
  - 4-Heating/Cooling Display
  - 5-Set/indoor setting/outside display
  - 6-Heat display
  - 7-Message Field
  - 8-Communication events field
  - 9-Warning field

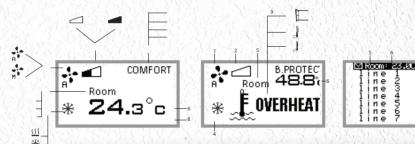
	Technical Features
Number of Inlets	6
Supply voltage	2130V DC KNX Bus
Dimensions E x B x Y	91.5x141x28.8mm
Protection type	IP 21
Operation temperature	-20°C to +55°C
Storage Temperature	-20°C to +55°C
Connection	KNX bus connector
Connection voltage consumption	<10 mA
Standards	CENELEC EN 50090 and CEN EN 1332-1
Heating setting point adjustment range	-10 <del>-&gt;</del> 30℃
Cooling setting point adjustment range	10→55℃
Internal sensor point measurement range	0→50°C
Temperature display range	-99.9→99.9℃

#### Glass Touch Thermostat with 6 Channel Switch, Oval White MTH1006-TL-OB

The MAKEL KNX OLED Touch Sense with Thermostat, 6 Channel Switch, Multifunctional Sense MTH1006-TL thermostat regulates indoor temperature and provides control of other applications in different settings. This is a component of the Smarthome Building System.

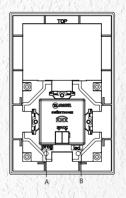









A-Programming button, B-Addressing display C-Touch Sense buttons 1 and 8





- 1-Fan mode A(Auto), M (Manual)
- 2-Fan Speed
- 3-Thermostat mode (Comfort, Standby, Protection)
- 4-Heating/Cooling Display
- 5-Set/indoor setting/outside display
- 6-Heat display
- 7-Message Field
- 8-Communication events field
- 9-Warning field

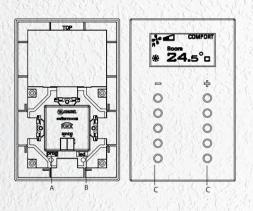
	Technical Features
Number of Inlets	6
Supply voltage	2130V DC KNX Bus
Dimensions ExBxY	91.5x141x28.8mm
Protection type	IP 21
Operation temperature	-20°C to +55°C
Storage Temperature	-20°C to +55°C
Connection	KNX bus connector
Connection voltage consumption	<10 mA
Standards	CENELEC EN 50090 and CEN EN 1332-1
Heating setting point adjustment range	-10→30°C
Cooling setting point adjustment range	10 <del>&gt;</del> 55°C
Internal sensor point measurement range	0→50°C
Temperature display range	-99.9→99.9°C

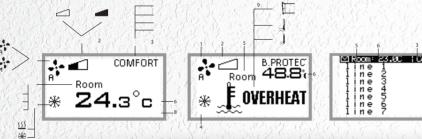


#### Glass Touch Thermostat with 10 Channel Switch, Oval Black MTH1010-TL-OS

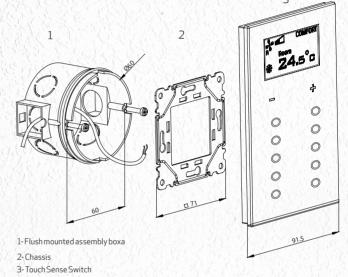
A-Programming button, B-Addressing display

C-Touch Sense buttons 1 and 8





The MAKEL KNX OLED Touch Sense with Thermostat, 10 Channel Switch, Multifunctional Sense MTH1010-TL thermostat regulates indoor temperature and provides control of other applications in different settings. This is a component of the Smarthome Building System.

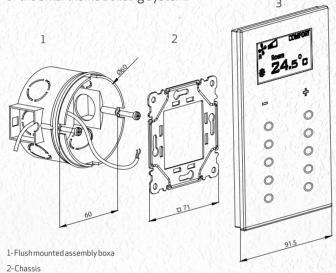


- 1-Fan mode A(Auto), M (Manual)
- 2-Fan Speed
- 3-Thermostat mode (Comfort, Standby, Protection)
- 4-Heating/Cooling Display
- 5-Set/indoor setting/outside display
- 6-Heat display
- 7-Message Field
- $8\hbox{-}\mathsf{Communication}\,\mathsf{events}\,\mathsf{field}$
- 9-Warning field

	Technical Features
Number of Inlets	10
Supply voltage	2130V DC KNX Bus
Dimensions E x B x Y	91.5x141x28.8mm
Protection type	IP 21
Operation temperature	-20°C to +55°C
Storage Temperature	-20°C to +55°C
Connection	KNX bus connector
Connection voltage consumption	<10 mA
Standards	CENELEC EN 50090 and CEN EN 1332-1
Heating setting point adjustment range	-10 <del>&gt;</del> 30℃
Cooling setting point adjustment range	10→55°C
Internal sensor point measurement range	0→50°C
Temperature display range	-99.9→99.9℃

#### Glass Touch Thermostat with 10 Channel Switch, Oval White MTH1010-TL-OB

The MAKEL KNX OLED Touch Sense with Thermostat, 10 Channel Switch, Multifunctional Sense MTH1010-TL thermostat regulates indoor temperature and provides control of other applications in different settings. This is a component of the Smarthome Building System.

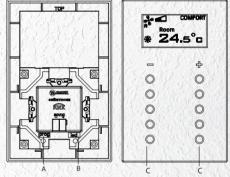






A-Programming button, B-Addressing display

C-Touch Sense buttons 1 and 8



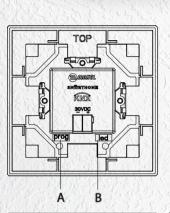
- 1-Fan mode A(Auto), M (Manual)
- 2-Fan Speed
- 3-Thermostat mode (Comfort, Standby, Protection)
- 4-Heating/Cooling Display
- 5-Set/indoor setting/outside display
- 6-Heat display
- 7-Message Field
- 8-Communication events field
- 9-Warning field

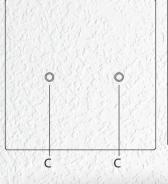
	Technical Features
Number of Inlets	10
Supply voltage	2130V DC KNX Bus
Dimensions ExBxY	91.5x141x28.8mm
Protection type	IP 21
Operation temperature	-20°C to +55°C
Storage Temperature	-20°C to +55°C
Connection	KNX bus connector
Connection voltage consumption	<10 mA
Standards	CENELEC EN 50090 and CEN EN 1332-1
Heating setting point adjustment range	-10 <del>-&gt;</del> 30℃
Cooling setting point adjustment range	10→55°℃
Internal sensor point measurement range	0→50°C
Temperature display range	-99.9 <del>-&gt;</del> 99.9℃

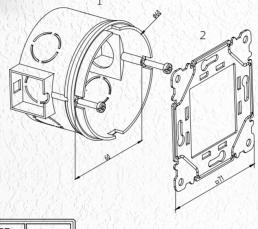


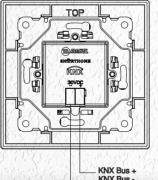
# Glass Touch Switch 2 Channels, Square Black MSW1002-TL-KS

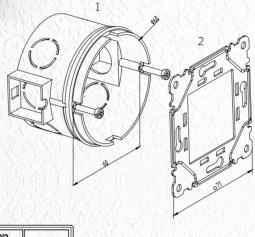
The MAKEL KNX Touch Sense Switches have been designed to control KNX outlet modules. The device provides lighting, scenario, heating and blind/shutter control. It also includes 4 more logic channels that can be used for automatic processes.





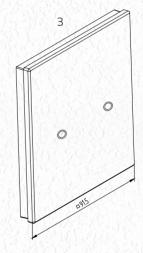









C-Touch Sense buttons 1 and 8

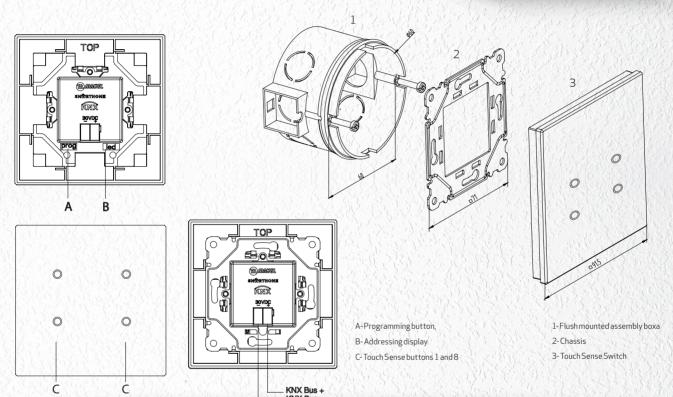


- 1-Flush mounted assembly boxa
- 2-Chassis
- 3-Touch Sense Switch


Technical Features	
Number of Inlets	2
Supply voltage	30V DC KNX Bus
Dimensions ExBxY	91.5x91.5x 28.8mm
Protection type	IP30
Operation temperature	-5 °C →+55 °C
Storage Temperature	-20°C →+70°C
Connection	KNX bus connector
Connection voltage consumption	<4mA
Standards	0,2mm²→2,5mm²

### Glass Touch Switch 4 Channels, Square Black MSW1002-TL-KS

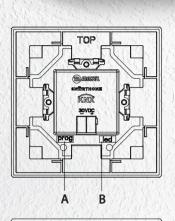


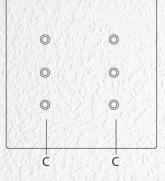


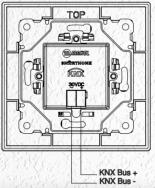
Technical Features	
Number of Inlets	4
Supply voltage	30V DC KNX Bus
Dimensions E x B x Y	91.5x91.5x 28.8mm
Protection type	IP30
Operation temperature	-5 °C →+ 55 °C
Storage Temperature	-20°C →+70°C
Connection	KNX bus connector
Connection voltage consumption	<4mA
Standards	0,2mm²→2,5mm²

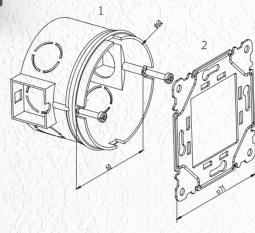


#### Glass Touch Switch 6 Channels, Square Black MSW1006-TL-KS

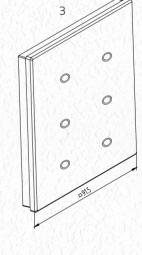









- A-Programming button,
- B-Addressing display
- C-Touch Sense buttons 1 and 8

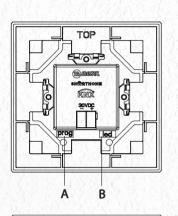


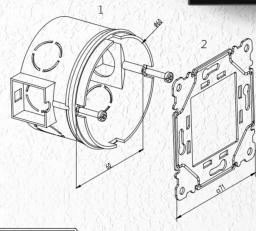
- 1-Flush mounted assembly boxa
- 2-Chassis
- 3-Touch Sense Switch


Technical Features	
Number of Inlets	6
Supply voltage	30V DC KNX Bus
Dimensions ExBxY	91.5x91.5x 28.8mm
Protection type	IP30
Operation temperature	-5 °C →+ 55 °C
Storage Temperature	-20°C →+70°C
Connection	KNX bus connector
Connection voltage consumption	<4mA
Standards	0,2mm²→2,5mm²

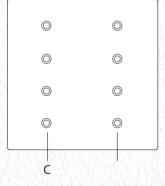
### Glass Touch Switch 8 Channels, Square Black MSW1008-TL-KS

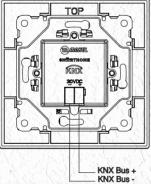












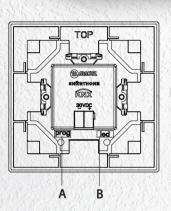
- A-Programming button,
- B-Addressing display
- C- Touch Sense buttons 1 and 8
- 1-Flush mounted assembly boxa
- 2-Chassis
- 3-Touch Sense Switch

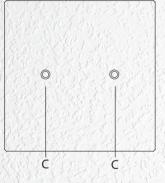
	Technical Features
Number of Inlets	8
Supply voltage	30V DC KNX Bus
Dimensions ExBxY	91.5x91.5x 28.8mm
Protection type	IP 30
Operation temperature	-5°C →+55°C
Storage Temperature	-20°C →+70°C
Connection	KNX bus connector
Connection voltage consumption	<4mA
Standards	0,2mm²→2,5mm²

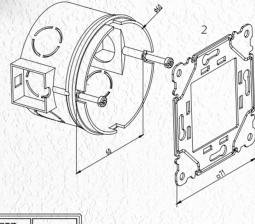


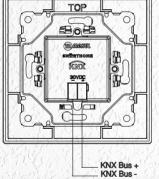
#### Glass Touch Switch 2 Channels, Oval Black MSW1002-TL-0S

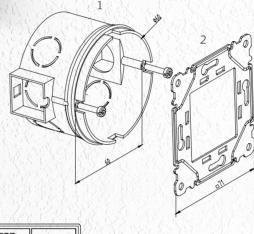
The MAKEL KNX Touch Sense Switches have been designed to control KNX outlet modules. The device provides lighting, scenario, heating and blind/shutter control. It also includes 4 more logic channels that can be used for automatic processes.





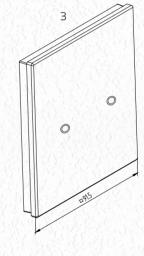








C-Touch Sense buttons 1 and 8



1-Flush mounted assembly boxa

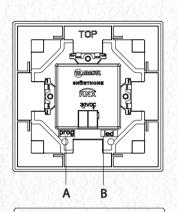
2-Chassis

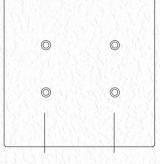
3-Touch Sense Switch

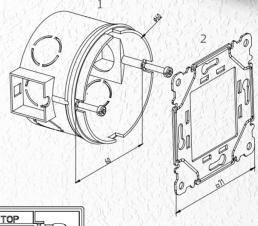
Technical Features	
Number of Inlets	2
Supply voltage	30V DC KNX Bus
Dimensions ExBxY	91.5x91.5x 28.8mm
Protection type	IP 30
Operation temperature	-5°C →+55°C
Storage Temperature	-20°C →+70°C
Connection	KNX bus connector
Connection voltage consumption	<4mA
Standards	0,2mm²→2,5mm²

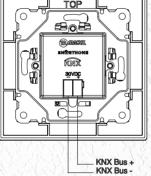
### Glass Touch Switch 4 Channels, Oval Black MSW1004-TL-0S

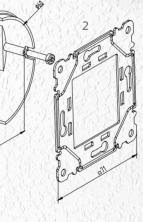


















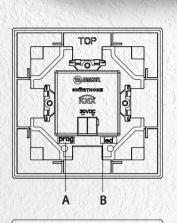
- 1-Flush mounted assembly boxa
- 2-Chassis
- 3-Touch Sense Switch

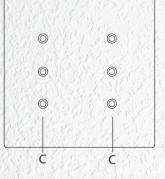
Technical Features	
Number of Inlets	4
Supply voltage	30V DC KNX Bus
Dimensions E x B x Y	91.5x91.5x 28.8mm
Protection type	IP 30
Operation temperature	-5 °C →+ 55 °C
Storage Temperature	-20°C →+70°C
Connection	KNX bus connector
Connection voltage consumption	<4mA
Standards	0,2mm²→2,5mm²

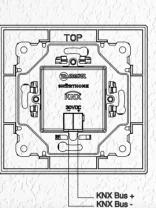


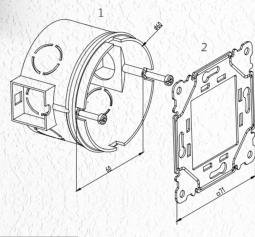
### Glass Touch Switch 6 Channels, Oval Black MSW1006-TL-OS

The MAKEL KNX Touch Sense Switches have been designed to control KNX outlet modules. The device provides lighting, scenario, heating and blind/shutter control. It also includes 4 more logic channels that can be used for automatic processes.



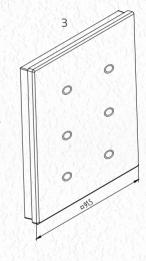









C-Touch Sense buttons 1 and 8

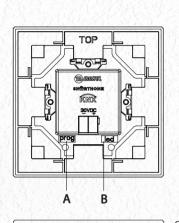


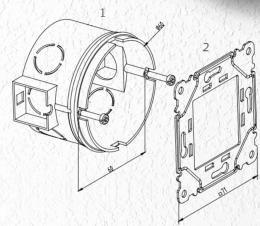
- 1-Flush mounted assembly boxa
- 2-Chassis
- 3-Touch Sense Switch


Technical Features	
Number of Inlets	6
Supply voltage	30V DC KNX Bus
Dimensions ExBxY	91.5x91.5x 28.8mm
Protection type	IP30
Operation temperature	-5 °C →+ 55 °C
Storage Temperature	-20°C →+70°C
Connection	KNX bus connector
Connection voltage consumption	<4mA
Standards	0,2mm²→2,5mm²

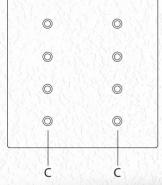
### Glass Touch Switch 8 Channels, Oval Black MSW1008-TL-OS

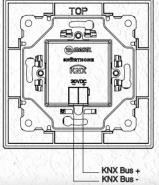










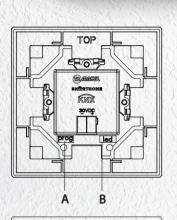


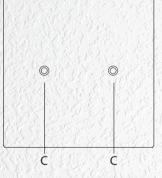
- A-Programming button,
- B-Addressing display
- C- Touch Sense buttons 1 and 8
- 1-Flush mounted assembly boxa
- 2-Chassis
- 3-Touch Sense Switch

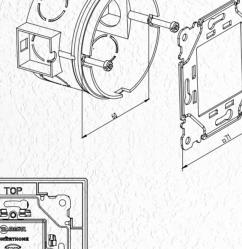
	Technical Features
Number of Inlets	8
Supply voltage	30V DC KNX Bus
Dimensions ExBxY	91.5x91.5x 28.8mm
Protection type	IP30
Operation temperature	-5 °C →+ 55 °C
Storage Temperature	-20°C →+70°C
Connection	KNX bus connector
Connection voltage consumption	<4mA
Standards	0,2mm²→2,5mm²

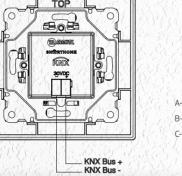


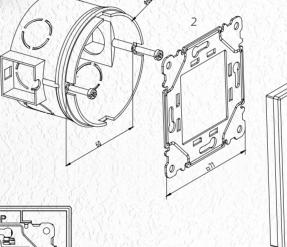
# Glass Touch Switch 2 Channels, Square White MSW1002-TL-KB










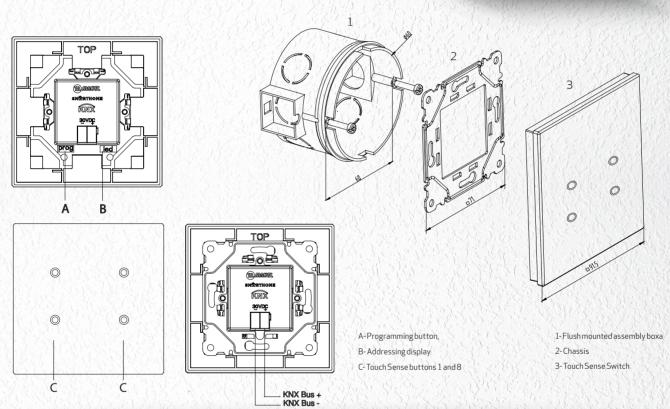


- A-Programming button,
- B-Addressing display
- C-Touch Sense buttons 1 and 8
- 1-Flush mounted assembly boxa
- 2-Chassis
- 3-Touch Sense Switch


	Technical Features
Number of Inlets	2
Supply voltage	30V DC KNX Bus
Dimensions ExBxY	91.5x91.5x 28.8mm
Protection type	IP30
Operation temperature	-5 °C →+ 55 °C
Storage Temperature	-20°C →+70°C
Connection	KNX bus connector
Connection voltage consumption	<4mA
Standards	0,2mm²→2,5mm²

### Glass Touch Switch 4 Channels, Square White MSW1004-TL-KB

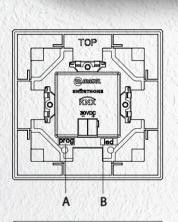


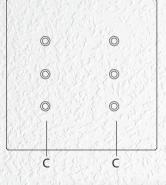


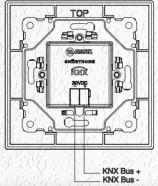
Technical Features	
Number of Inlets	4
Supply voltage	30V DC KNX Bus
Dimensions ExBxY	91.5x91.5x 28.8mm
Protection type	IP 30
Operation temperature	-5 °C →+ 55 °C
Storage Temperature	-20°C →+70°C
Connection	KNX bus connector
Connection voltage consumption	<4mA
Standards	0,2mm²→2,5mm²

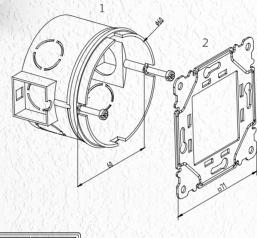


## Glass Touch Switch 6 Channels, Square White MSW1006-TL-KB

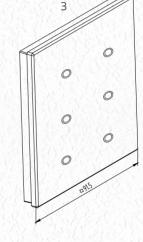








- A-Programming button,
- B-Addressing display
- $\hbox{C-Touch Sense buttons $1$ and $8$}$



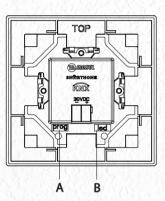
- 1-Flush mounted assembly boxa
- 2-Chassis
- 3-Touch Sense Switch


Technical Features	
Number of Inlets	6
Supply voltage	30V DC KNX Bus
Dimensions ExBxY	91.5x91.5x 28.8mm
Protection type	IP30
Operation temperature	-5 °C →+ 55 °C
Storage Temperature	-20°C →+70°C
Connection	KNX bus connector
Connection voltage consumption	<4mA
Standards	0,2mm²→2,5mm²

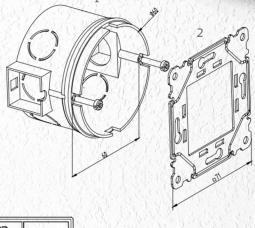
#### Glass Touch Switch 8 Channels, Square White MSW1008-TL-KB

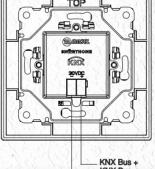
The MAKEL KNX Touch Sense Switches have been designed to control KNX outlet modules. The device provides lighting, scenario, heating and blind/shutter control. It also includes 4 more logic channels that can be used for automatic processes.

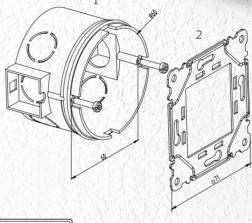












- A-Programming button,
- B-Addressing display
- C-Touch Sense buttons 1 and 8
- 1-Flush mounted assembly boxa

0

0

3-Touch Sense Switch

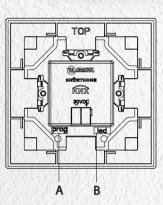
2-Chassis

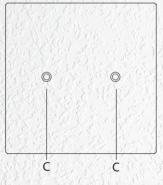
Technical Features		
Number of Inlets	8	
Supply voltage	30 V DC KNX Bus	
Dimensions ExBxY	91.5x91.5x 28.8mm	
Protection type	IP30	
Operation temperature	-5°C →+55°C	
Storage Temperature	-20°C →+70°C	
Connection	KNX bus connector	
Connection voltage consumption	<4mA	
Standards	0,2mm²→2,5mm²	

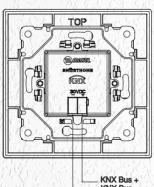


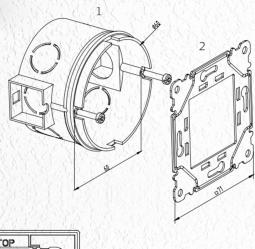
#### Glass Touch Switch 2 Channels, Oval White MSW1002-TL-OB

The MAKEL KNX Touch Sense Switches have been designed to control KNX outlet modules. The device provides lighting, scenario, heating and blind/shutter control. It also includes 4 more logic channels that can be used for automatic processes.





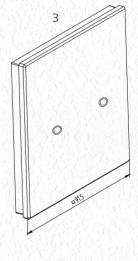






B-Addressing display

 $\hbox{C-Touch Sense buttons 1 and 8}$ 

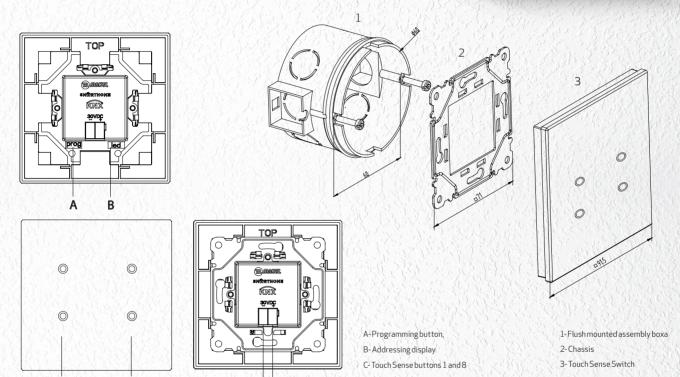


- 1-Flush mounted assembly boxa
- 2-Chassis
- 3-Touch Sense Switch

Technical Features	
Number of Inlets	2
Supply voltage	30V DC KNX Bus
Dimensions E x B x Y	91.5x91.5x 28.8mm
Protection type	IP 30
Operation temperature	-5°C→+55°C
Storage Temperature	-20°C →+70°C
Connection	KNX bus connector
Connection voltage consumption	<4mA
Standards	0,2mm²→2,5mm²

#### Glass Touch Switch 4 Channels, Oval White MSW1004-TL-OB

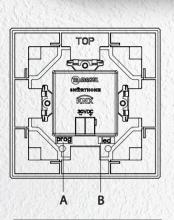


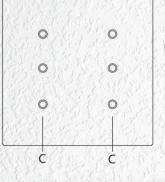


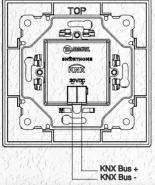
Technical Features	
Number of Inlets	4
Supply voltage	30V DC KNX Bus
Dimensions ExBxY	91.5x91.5x 28.8mm
Protection type	IP30
Operation temperature	-5 °C →+ 55 °C
Storage Temperature	-20°C →+70°C
Connection	KNX bus connector
Connection voltage consumption	<4mA
Standards	0,2mm²→2,5mm²

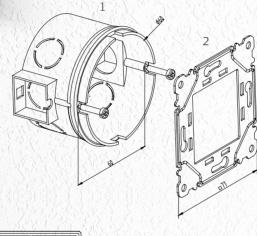


## Glass Touch Switch 6 Channels, Oval White MSW1006 - TL - OB

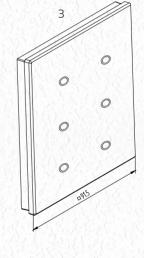








- A-Programming button,
- B-Addressing display
- $\hbox{C-Touch Sense buttons 1 and 8}$



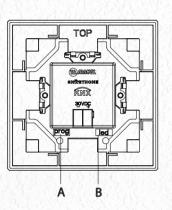
- 1-Flush mounted assembly boxa
- 2-Chassis
- 3-Touch Sense Switch

Technical Features	
Number of Inlets	6
Supply voltage	30V DC KNX Bus
Dimensions ExBxY	91.5x91.5x 28.8mm
Protection type	IP30
Operation temperature	-5 °C →+ 55 °C
Storage Temperature	- 20 °C → + 70 °C
Connection	KNX bus connector
Connection voltage consumption	<4mA
Standards	0,2mm²→2,5mm²

## Glass Touch Switch 8 Channels, Oval White MSW1008-TL-OB

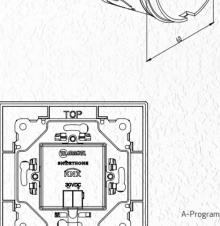
The MAKEL KNX Touch Sense Switches have been designed to control KNX outlet modules. The device provides lighting, scenario, heating and blind/shutter control. It also includes 4 more logic channels that can be used for automatic processes.

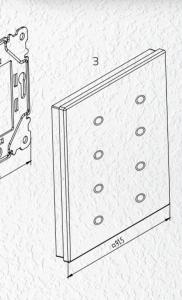




0

0





- A-Programming button,
- B-Addressing display
- C-Touch Sense buttons 1 and 8
- $1\hbox{-} {\sf Flush}\, {\sf mounted}\, {\sf assembly}\, {\sf boxa}$
- 2-Chassis
- 3-Touch Sense Switch

Technical Features	
Number of Inlets	8
Supply voltage	30V DC KNX Bus
Dimensions E x B x Y	91.5x91.5x 28.8mm
Protection type	IP30
Operation temperature	-5 °C →+ 55 °C
Storage Temperature	-20°C →+70°C
Connection	KNX bus connector
Connection voltage consumption	<4mA
Standards	0,2mm²→2,5mm²

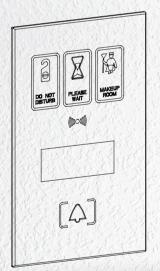


# Hotel DND & MUR Outdoor Unit MDU0001-My

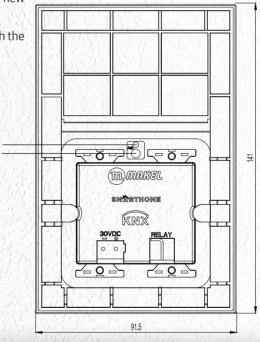
DU0001-My family devices provide room control for the hotel. It is designed to work with Mifare Classic contactless cards that are compliant with the international standard ISO / IEC 14443. The relay included in MDU0001-My can be used to control the electrical lock of the room. At the same time, the hotel may show its customers' requests, such as Clean, Wait and Do not Disturb \*, through the symbols on them. The display with the product can show the room number. Room number can be set with ETS parameter and communication object. In addition, one KNX touch button can trigger the room.

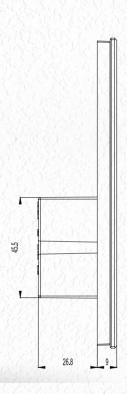
The permission to enter the room can be set by the communication object on the KNX line during product operation. In this way, it is possible to create a new room authorization for each new customer.

The DU0001-My product is designed to work with the MES0001-My product.



- A- Programming led
- B- Programming button

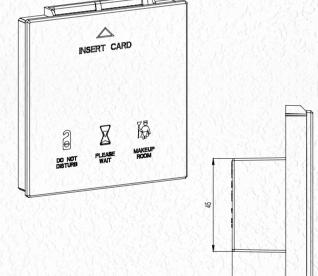




Technical S	pecifications
Electrical S	pecifications
Supply Voltage	30V DC
Current Consumption	10mA (max)
Functiona	al Properties
Card Type	Mifare Classic 1K/2K/4K
Relay Type	Semi Conductor
Max Relay Contact Voltage	20V (typical 12V)
Max Relay Current	2A
Number of Character on the Sense	4
Minimum Card reading interval	100ms
Envir	onment
Operating Temperature	-10 °C +45 °C
Storage Temperature	-20 °C +50 °C
Electrical Protection Class	II
Mechanical Protection Class	IP20

## Hotel DND & MUR Indoor Unit MES0001-My

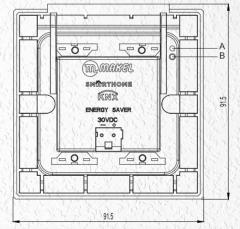
MES0001-My family devices provide room control for hotels. It is designed to work with Mifare Classic contactless cards that are compliant with the international standard ISO / IEC 14443. My MES0001-; can be used to trigger scenarios that will work according to customer, staff and administrator card types. With the 3 touch buttons on it, it allows the hotel customer to make requests such as "clean, wait and not disturb". In addition, the product contains a ringer. The ringer melody can be set with the ETS parameter and communication object, the sound can be turned off completely if desired.





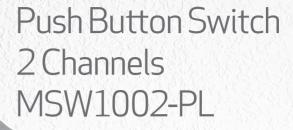
The permission to enter the room can be set by the communication object on the KNX line during product operation. In this way, it is possible to create a new room authorization for each new customer.

MES0001-My product is designed to work with MDU0001-My product



- A- Programming led
- **B- Programming button**

Technical Specifications	
Electrical Specifications	
Supply Voltage	30V DC
Current Consumption	10mA (max)
Functional Properties	
Card Type	Mifare Classic 1K/2K/4K
Ringer Type	Piezo Buzzer (Mono)
Loudness of Ringer (Max)	90dB
Number of Melodies	6
Minimum Card Reading Period	100ms
Ortam	
Operating Temperature	-10 °C +45 °C
Storage Temperature	-20 °C +50 °C
Electrical Protection Class	II
Mechanical Protection Class	IP20





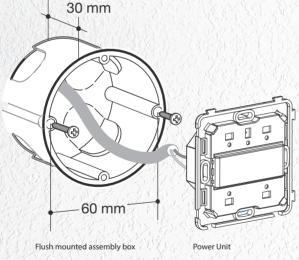
With the Makel Smarthome switches, you can experience thecomfort of a smart home. Makel KNX switches have a wealth of application features like classic switching, dimming, blind and curtain control, HVAC, alarm features, stage and priority selections and jamming. The system is available with selection of 2 to 8 channels, status indicators with led and label lighting.

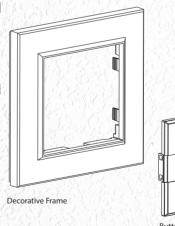
Transmitters designed tocontrol MSW0002-PL Smarthome output modules. This product transmits orders for lighting, heating, curtains and other various scenarios via the KNX/EIB data path.

They are equipped with LEDs to show the status of circuits connected to the data path. They can be used with MTT001-XX buttons and Smarthome frames.

- 2 independent inlets
- 2 display lights
- Label holder lit from behind to mark the circuits and send signals to the light (provided with button)

The full functions of these products vary according to structure and installation.







Technical Features	
Supply Voltage	30 V D C
Number of Inlets	2
Dimensions	73x73x20 mm
Protection Degree	IP 30
Operation Temperature	0 °C → + 45 °C
Storage Temperature	-20°C →+70°C
Data Path Consumption	10,5 mA
Data Path Connection	TG 08
Standards	NF EN 60669-2-1 NF EN 60699-1

## Push Button Switch 4 Channels MSW1004-PL

With the Makel Smarthome switches, you can experience thecomfort of a smart home. Makel KNX switches have a wealth of application features like classic switching, dimming, blind and curtain control, HVAC, alarm features, stage and priority selections and jamming. The system is available with selection of 2 to 8 channels, status indicators with led and label lighting.

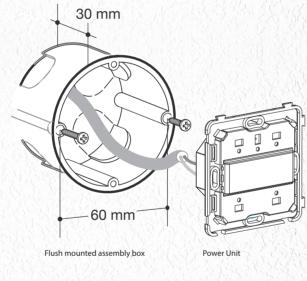
Transmitters designed to control MSW0004-PL Smarthome outlet modules. This product transmits orders for lighting, heating, curtains and other various scenarios via the KNX/EIB data path.

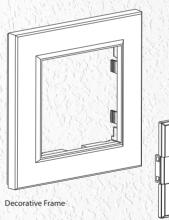


They are equipped with LEDs to show the status of circuits connected to the data path. They can be used with MTT001-XX buttons and Smarthome frames.

- 4 independent inlets
- 4 display lights
- Label holder lit from behind to mark the circuits and send signals to the light (provided with button)

The full functions of these products vary according to structure and installation.







Technical Features	
Supply Voltage	30 V DC
Number of Inlets	4
Dimensions	73x73x20 mm
Protection Degree	IP30
Operation Temperature	0°C → + 45°C
Storage Temperature	- 20 °C → + 70 °C
Data Path Consumption	12,5 mA
Data Path Connection	TG 08
Standards	NF EN 60669-2-1 NF EN 60699-1

Note: The frame is not included in the specified codes.





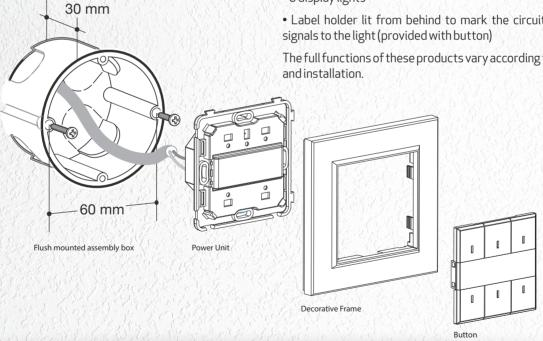
With the Makel Smarthome switches, you can experience thecomfort of a smart home. Makel KNX switches have a wealth of application features like classic switching, dimming, blind and curtain control, HVAC, alarm features, stage and priority selections and jamming. The system is available with selection of 2 to 8 channels, status indicators with led and label lighting.

Transmitters designed tocontrol MSW0002-PL Smarthome output modules. This product transmits orders for lighting, heating, curtains and other various scenarios via the KNX/EIB data path.

They are equipped with LEDs to show the status of circuits connected to the data path. They can be used with MTT001-XX buttons and Smarthome frames.

- 6 independent inlets
- 6 display lights
- · Label holder lit from behind to mark the circuits and send signals to the light (provided with button)

The full functions of these products vary according to structure



Technical Features	
Besleme Voltajı	30 V D C
Giriş Sayısı	6
Boyutlar	73x73x20 mm
Koruma Derecesi	IP30
Çalışma Sıcaklığı	0°C → + 45°C
Depolama Sıcaklığı	-20°C →+70°C
Veri Yolu Tüketimi	14,5 mA
Veri Yolu Bağlantısı	TG 08
Standartlar	NF EN 60669-2-1 NF EN 60699-1

## Push Button Switch 8 Channels MSW1008-PL

With the Makel Smarthome switches, you can experience thecomfort of a smart home. Makel KNX switches have a wealth of application features like classic switching, dimming, blind and curtain control, HVAC, alarm features, stage and priority selections and jamming. The system is available with selection of 2 to 8 channels, status indicators with led and label lighting.

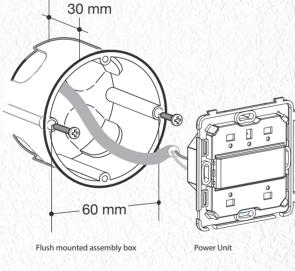
Transmitters designed to control MSW0004-PL Smarthome outlet modules. This product transmits orders for lighting, heating, curtains and other various scenarios via the KNX/EIB data path.

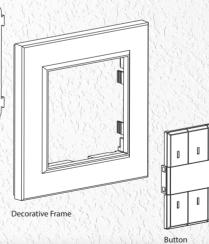


They are equipped with LEDs to show the status of circuits connected to the data path. They can be used with MTT001-XX buttons and Smarthome frames.

- · 8 independent inlets
- 8 display lights
- Label holder lit from behind to mark the circuits and send signals to the light (provided with button)

The full functions of these products vary according to structure and installation.





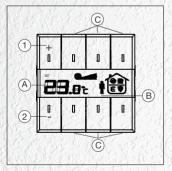
Technical Features	
Besleme Voltajı	30 V D C
Giriş Sayısı	8
Boyutlar	73x73x20 mm
Koruma Derecesi	IP30
Çalışma Sıcaklığı	0°C →+ 45°C
Depolama Sıcaklığı	- 20 °C → + 70 °C
Veri Yolu Tüketimi	16,5 mA
Veri Yolu Bağlantısı	TG 08
Standartlar	NF EN 60669-2-1 NF EN 60699-1



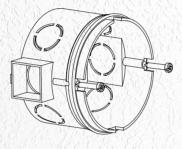
# Push Button Thermostat with 6 Channels MTH1006-PL

The multifunctional Sense MTH1008-PL thermostat regulates indoor temperature and enables other applications to be controlled in different settings. This is a component of the Smarthome Building System.

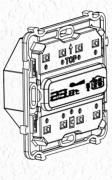




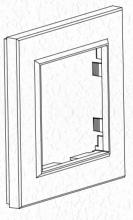


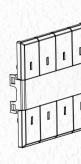


MTH1008-PL



#### Frame





- A) Sense
- 1-2+Setting buttons
- B) "Present/Not Present" Sense
- C) 3,4,5,6 Buttons (Vary by Use)

#### Functions

- $\bullet Room\, Thermostat\, for\, heating\, and\, cooling$
- PID Regulation.
- •LCD Sense lighted from behind
- $\bullet \, Room \, temperature, present \, mode \, and \, setting \, Sense$
- 4 or 6 buttons and 6 display lights (varies by use) used for controlling lighting circuits, shutters and scenarios

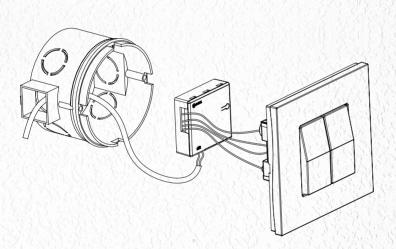
#UDBBBBBBBBBBBBBBBBBBBBBBBBBBBBBBBBBBBB	
Technical Features	
Setting range for heating adjustment point	5°C → 30°C
Setting range for cooling adjustment range	10°C→40°C
Room T Sense range	0°C→+45°C
Supply voltage	30 V DC
Data path consumption	9,5 mA
Operation temperature	-20°C <del>→</del> +70°C
Storage temperature	-20°C <del>→</del> +70°C
Protection temperature	IP20
Standards	EN 60730-1,EN 60730-2-9

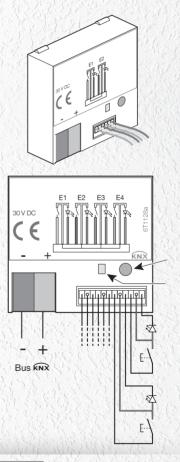
## Binary Input with LED Output 4 Channels MIN1004-L

By using the KNX universal entry devices, you can adapt devices with dry contact outlets or your classic switches to the KNX System. It is possible to carry out special functions such as HVAC control, stages and timers with these devices. The small design enables them to be easily placed behind your products. Used to interface contacts independent from potential with KNX data path to transform devices like universal inlet modules, buttons, switches or classic automatisms to communication devices.

- 4 independent channels
- Power source provided via data path







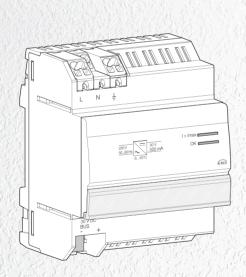
Technical Features	
Existing Contact	0,5 mA
Supply Voltage	30 V DC (TBTS, SELV, ZLVS)
Dimensions	38x35x12 mm
Protection Degree	IP 30
Operation Temperature	0°C →+ 45°C
Storage Temperature	-20°C →+70°C
Standards	NF EN 60669-2-1 EN 50428

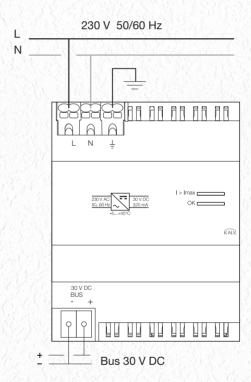


## Power Supply, 320mA MPS0320

The KNX power supply provides the power for each device connected to the automation line insulated.

MPS0320 power supply generates the system voltage required for Smarthome appliances to be powered. The system voltage and the protection measures generated by MPS0320, is compatible with the voltage requirements of SELV (Separated Extra Low Voltage).




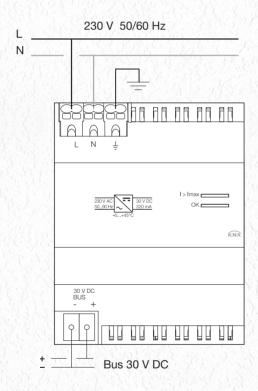


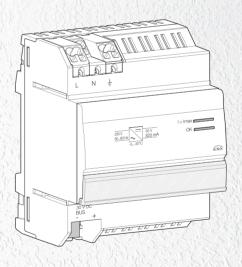
Supply Voltage	230 V ~ 50/60 Hz
Outlet Voltage	30 V DC 320 mA TBTS / SELV / ZLVS
Outlet Voltage	15 VA
Dimensions	4x17,5 mm
Operation Temperature	-5°C →+ 45°C
Storage Temperature	-20°C →+70°C
Electrical Connection	$0.75 \text{mm}^2 \rightarrow 2.5 \text{mm}^2 $ $\sim$ $0.75 \text{mm}^2 \rightarrow 2.5 \text{mm}^2 $

## Power Supply, 640mA MPS0640

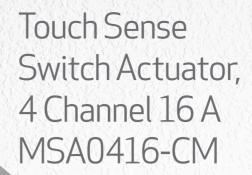
MPS0640 power supply generates the system voltage required for Smarthome appliances to be powered. The system voltage and the protection measures generated by MPS0640, is compatible with the voltage requirements of SELV (Separated Extra Low Voltage).







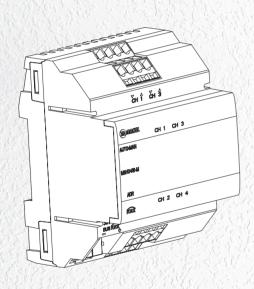
Supply Voltage	230 V ~ 50/60 Hz
0 11 17/11	30 V DC 640 mA
Outlet Voltage	TBTS/SELV/ZLVS
Outlet Voltage	24 VA
Dimensions	4x17,5 mm
Operation Temperature	-5 °C → + 45 °C
Storage Temperature	-20°C →+70°C
Electrical Connection	0,75mm <sup>2</sup> → 2,5mm <sup>2</sup>
Electrical Connection	0,75mm <sup>2</sup> → 2,5mm <sup>2</sup>

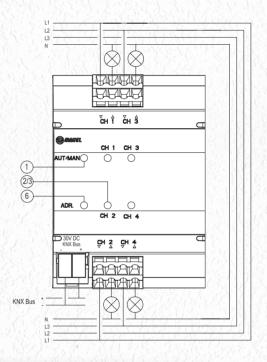




The 4 channel MSA0416CM outlet drivers are relays designed to supply power with the KNX system in on/off form. These relays are a component of the Smarthome building system.

Can be used in lighting, shutters, sun curtains, shuttered curtains or in controlling all charges controlled with volt-free contact.





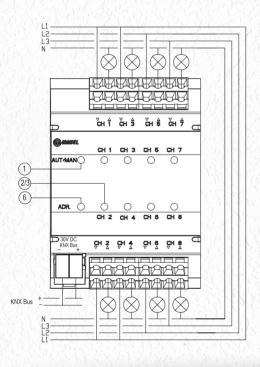
Load Types		and All College (All College) and all the provides the College and All College (All College) and	For each channel
	230 V~	Incandescent Lights	3680W
	230 V~	Halogen Lights	3680W
	12VDC 24VDC	Iron-core transformer	Max 277 V 16A
	12VDC 24VDC	Electronic Transformer	Max 277 V 16 A
	230 V~	Florescent Lights	Max 277 V 16A
		Led Bulbs	3680W

Technical Features			
Supply Voltage	30 V DC		
Min. Time	50ms		
Dimensions	4 x 17,5mm		
Protection Class	IP30		
Operation Temperature	-5°C →+ 55°C		
Storage Temperature	-20°C →+70°C		
Electrical Connection	$0.75 \text{mm}^2 \rightarrow 2.5 \text{mm}^2$ $0.75 \text{mm}^2 \rightarrow 2.5 \text{mm}^2$		
Standards	EN 60669-1 EN 50090-2-2		
Connection	0,2mm²→2,5mm²		

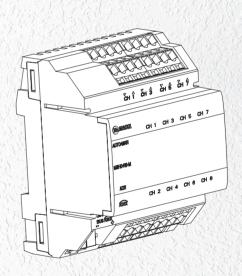
## Touch Sense Switch Actuator, 8 Channel 16 A MSA0816-CM

The 8 channel MSA0416CM outlet drivers are relays designed to supply power with the KNX system in on/off form. These relays are a component of the Smarthome building system.

Can be used in lighting, shutters, sun curtains, shuttered curtains or in controlling all charges controlled with volt-free contact.







Load Types			For each channel
	230 V~	Incandescent Lights	3680W
	230 V~	Halogen Lights	3680W
	12VDC 24VDC	Iron-core transformer	Max 277 V 16A
	12VDC 24VDC	Electronic Transformer	Max 277 V 16A
	230 V~	Florescent Lights	Max 277 V 16A
		Led Bulbs	3680 W

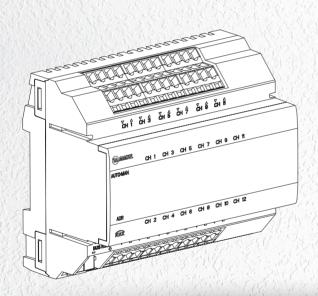
Technical Features			
Supply Voltage	30 V D C		
Min. Time	50ms		
Dimensions	4 x 17,5mm		
Protection Class	IP30		
Operation Temperature	-5°C →+ 55°C		
Storage Temperature	-20°C →+70°C		
Electrical Connection	0,75mm <sup>2</sup> → 2,5mm <sup>2</sup> 0,75mm <sup>2</sup> → 2,5mm <sup>2</sup>		
Standards	EN 60669-1 EN 50090-2-2		
Connection	0,2mm <sup>2</sup> →2,5mm <sup>2</sup>		

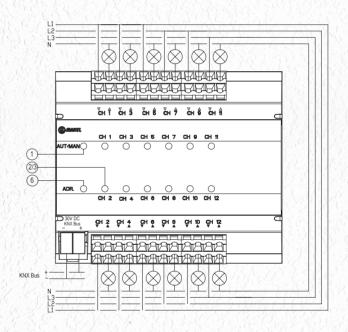




The 4 channel MSA0416CM outlet drivers are relays designed to supply power with the KNX system in on/off form. These relays are a component of the Smarthome building system.

Can be used in lighting, shutters, sun curtains, shuttered curtains or in controlling all charges controlled with volt-free contact.






Load Types		For each channel	
	230 V~	Incandescent Lights	3680W
	230 V~	Halogen Lights	3680 W
	12VDC 24VDC	Iron-core transformer	Max 277 V 16A
	12VDC 24VDC	Electronic Transformer	Max 277 V 16A
	230 V~	Florescent Lights	Max 277 V 16A
		Led Bulbs	3680W

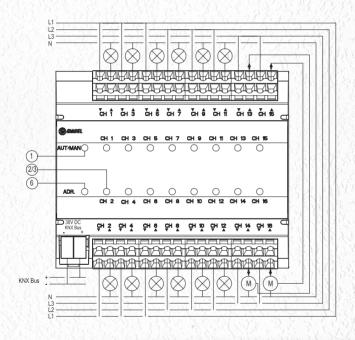
Technical Features			
Supply Voltage	30 V DC		
Min. Time	50ms		
Dimensions	6 x 17,5mm		
Protection Class	IP30		
Operation Temperature	-5°C →+ 55°C		
Storage Temperature	-20°C →+70°C		
Electrical Connection	0,75mm <sup>2</sup> → 2,5mm <sup>2</sup> 0,75mm <sup>2</sup> → 2,5mm <sup>2</sup>		
Standards	EN 60669-1 EN 50090-2-2		
Connection	0,2mm²→2,5mm²		

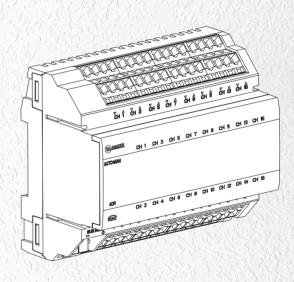
## Touch Sense Switch Actuator, 16 Channel 16 A MSA1616-CM

The 8 channel MSA0416CM outlet drivers are relays designed to supply power with the KNX system in on/off form. These relays are a component of the Smarthome building system.

Can be used in lighting, shutters, sun curtains, shuttered curtains or in controlling all charges controlled with volt-free contact.







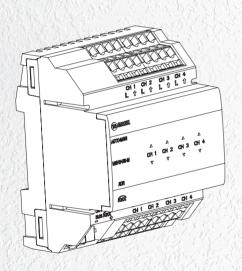
Load Types			For each channel
	230 V~	Incandescent Lights	3680W
	230 V~	Halogen Lights	3680W
	12VDC 24VDC	Iron-core transformer	Max 277 V 16A
	12VDC 24VDC	Electronic Transformer	Max 277 V 16A
	230 V~	Florescent Lights	Max 277 V 16A
- J		Led Bulbs	3680 W

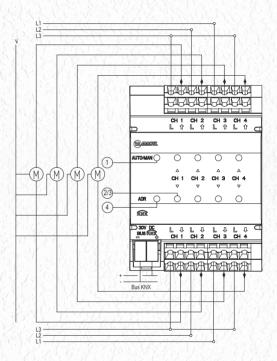
Technical Features			
Supply Voltage	30 V DC		
Min. Time	50ms		
Dimensions	6 x 17,5mm		
Protection Class	IP 30		
Operation Temperature	-5°C →+55°C		
Storage Temperature	-20°C →+70°C		
Electrical Connection	0,75mm <sup>2</sup> → 2,5mm <sup>2</sup> 0,75mm <sup>2</sup> → 2,5mm <sup>2</sup>		
Standards	EN 60669-1 EN 50090-2-2		
Connection	0,2mm <sup>2</sup> →2,5mm <sup>2</sup>		

## Touch Sense Blind Actuator 4 Channel 16 A MSH0416-M



The 8 outlet MSH0416-M drivers are actuators designed to control two way open close devices with the KNX system. These are a component of the Smarthome building system and have been designed to control devices like shades, sun curtains, shuttered curtains, etc.





Load Types			For each channel
	230 V~	Incandescent Lights	3680 W
	230 V~	Halogen Lights	3680 W
	12VDC 24VDC	Iron-core transformer	Max 277 V 16A
	12VDC 24VDC	Electronic Transformer	Max 277 V 16A
	230 V~	Florescent Lights	Max 277 V 16A
	230 V~	Led Bulbs	3680W

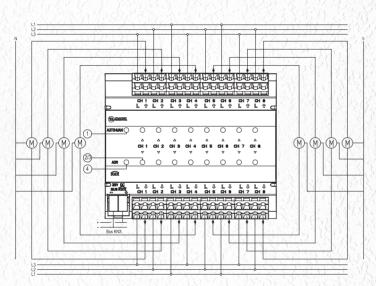
Technical Features			
Supply Voltage	30 V DC KNX Bus		
Min. Time	50ms		
Dimensions	4 x 17,5mm		
Protection Class	IP 30		
Operation Temperature	-5°C →+ 55°C		
Storage Temperature	-20°C → +70°C		
Electrical Connection	0,75mm <sup>2</sup> → 2,5mm <sup>2</sup> 0,75mm <sup>2</sup> → 2,5mm <sup>2</sup>		
Standards	EN 60669-1 EN 50090-2-2		
Connection	0,2mm²→2,5mm²		

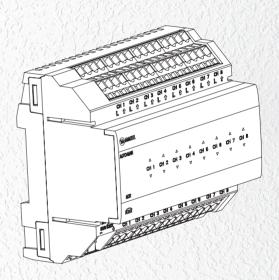
## Touch Sense Blind Actuator 8 Channel 16 A MSH0816-M

8-output MSH0816-M drivers are actuators enabling control of two-way opening-closing devices with Knx system.

It is designed to control the devices such as roller blinds, sunshades, louvered curtains etc.







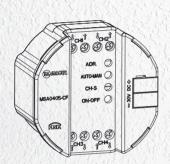
Load Types			For each channel
	230 V~	Incandescent Lights	3680W
	230 V~	Halogen Lights	3680W
	12VDC 24VDC	Iron-core transformer	Max 277 V 16 A
	12VDC 24VDC	Electronic Transformer	Max 277 V 16A
	230 V~	Florescent Lights	Max 277 V 16A
	230 V~	Led Bulbs	3680 W

Technical Features				
Supply Voltage	30 V DC			
Min. Time	50ms			
Dimensions	6 x 17,5mm			
Protection Class	IP30			
Operation Temperature	-5°C →+ 55°C			
Storage Temperature	-20°C →+70°C			
Electrical Connection	0,75mm <sup>2</sup> → 2,5mm <sup>2</sup> 0,75mm <sup>2</sup> → 2,5mm <sup>2</sup>			
Standards	EN 60669-1 EN 50090-2-2			
Connection	0,2mm²→2,5mm²			

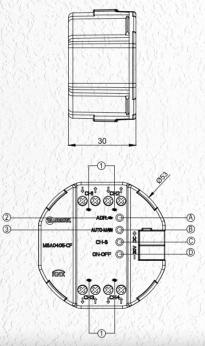


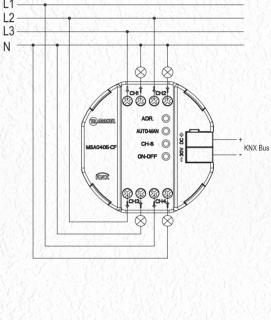
### 2-4 Channel Flush Mounted Switch/Shade/Suncurtain Actuator MSA0405-CF/MSA0408-CF

4 MSA0405-CF outlet drives are relays designed to drive electric load through open/close method with KNX system.



- A-Adressing button
  B-Otomatic manuel mode selection button
  C-Channel selection button
- D- Kanal açma / kapama butonu
- 1- Channel indicator LED
- 2- Addressing LED
  3- Automatic / Manuel mode indicator LED





	Load Types			For each channel
1000		230 V~	Incandescent lamps	800W
		230 V~	Halogene Lamps	800W
10 - 1 - 5 m		12VDC 24VDC	Conventional Transformer	800W
1000		12VDC 24VDC	Electronic Transformer	800W
1		230V~	FluorescentTubes are uncompensated	800W
The sale	250 V~		FluorescentTubes for ballats	12x36W
		230 V~	Compact Fluorescent	6x23W

Technical Specifications			
Supply Voltage	30 V DC		
Power Consumption	2w(5A)		
Dimensions	Ø53 Depth: 30		
Protection Class	IP 20		
Operating Temperature	-0°C →+ 45 °C		
Storage Temperature	-20°C →+70°C		
Electric Connection	0,75mm <sup>2</sup> → 2,5mm <sup>2</sup> 0,75mm <sup>2</sup> → 2,5mm <sup>2</sup>		
Standards	EN 60669-1 EN 60669-2-1 EN 50090-2-2		
Connection	0,2mm <sup>2</sup> →2,5mm <sup>2</sup>		

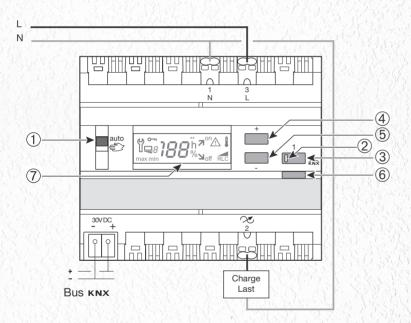
## Dimmer Actuator 1 Channel 1000 W MSA1000

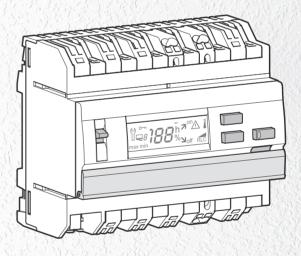
KNX curtain actuators enable you to control your shutters, curtains, awnings and blinds from inside the KNX automation system.

A modular component of the KNX automation system.

- 8 independent channels controlled with KNX protocol
- Shows the state of outlets and the existence of a data path and/or grid source (230V-)
- Outlets can be activated with or without data path and/or grid source (230v-).



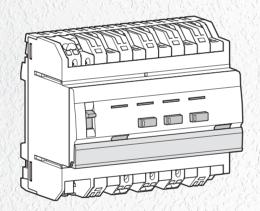




Load types	200 (44 ) 20 (10 (20 20 20 20 20 20 20 20 20 20 20 20 20 2		
		Incandescent, Halogen 230 V~	20W>1000W
		Halogen ELV (12 or 24V) with ferromagnetic transformer suitable for defraction. Transformer should be used with at least 75% of nominal load.	20 VA>1000 VA
=====		Halogen ELV (12 or 24V) with electronic transformer	20 VA>1000 VA

Technical Features				
Supply Voltage	30V DC, 230V 50/60 Hz			
Busline Consumption	2,3 mA			
Power Loss	10 W			
Load free consumption	3 W			
Dimensions	6x17,5 mm			
Protection Class	IP30			
Operation Temperature	0°C → + 45°C			
Storage Temperature	- 20 °C → + 60 °C			
Electrical Connection	0,75mm <sup>2</sup> → 2,5mm <sup>2</sup> 0,75mm <sup>2</sup> → 2,5mm <sup>2</sup>			
Standards	NF EN 60669-1 NF EN 60669-2-1 EN 50090-2-2			

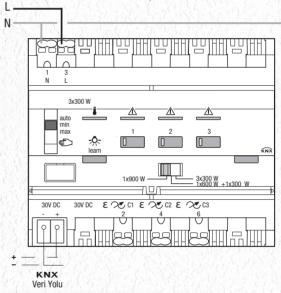




## Dimmer Actuator 3 Channel, 3 x 300 W MDA3300-N

The KNX with 3 channels dimmer devices can be used to dim halogen, 220V led , fluorescent, incandescent and cfl lamps using the smart system. With a total capacity that reaches 900 Watts, lamps can be maintained at 300 Watts for each of three channels, 300W and 600W for two channels and 900W for a single channel.

MSA 3300-N Modules with KNX 3 channel dimmers can dim 220V led, flourescent, incandescent and cfl lights using the smart system. These products are ideal for efficiently controlling compact fllourescents and 220V LED lights with automatic load detection or manual setting. They are components of the KNX automation system.



		1652611627		
Load Type				
Incandescent, halogen 230V	2€C1 2€C2 2€C3	1x 900 W - -	1x600W 1x300W	1x300W 1x300W 1x300W
Transformer should be used with at least 75% of nominal power. Electronic transformer with halogen ELV (12 or 24V).	2€C1 2€C2 2€C3	1x 900 W - -	1x600W 1x300W	1x300W 1x300W 1x300W
Electronic transformer with halogen ELV (12 or 24V).	2€C1 2€C2 2€C3	1x 900 W - -	1x600W 1x300W	1x300W 1x300W 1x300W
Dimmable fluo compact lights	2€C1 2€C2 2€C3	1x 210 W - -	1x 120 W 1x 60 W	1x 60 W 1x 60 W 1x 60 W
Dimmable LED lights.	2€C1 2€C2 2€C3	210 W - -	1x120W 1x60W	1x 60 W 1x 60 W 1x 60 W

Technical Features				
Supply Voltage	30V DC, 230V 50/60 Hz			
Busline Consumption	2,3 mA			
Power Loss	5 W			
Load free consumption	8,9 W			
Dimensions	6x17,5 mm			
Protection Class	IP 30			
Operation Temperature	-5°C →+ 45°C			
Storage Temperature	-25°C →+70°C			
Electrical Connection	0,75mm <sup>2</sup> → 2,5mm <sup>2</sup> 0,75mm <sup>2</sup> → 2,5mm <sup>2</sup>			
Standards	NF EN 60669-2-1 EN 50491-3 EN 50428			

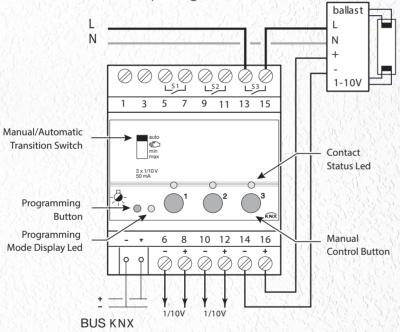
The efficiency of transformers must be considered to calculate the maximum number of lamps being controlled. Fluo compact and LED lights that are not dimmable are not suitable for this product.

## Dimmer Actuator 3 Channel, 1-10V MDA3010-A

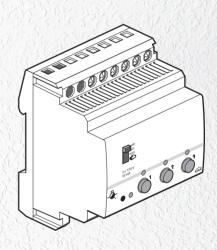
MSA3010-A; with the KNX 3 channel 1-10V dimmer devices it is possible to dim led and flourescent lights with a smart system.

3 separate lines can be dimmed as 1-10V

- 3 dimmer channels controlled with KNX protocol
- The state of the channel is displayed on the product
- The channels can be checked locally on the product manually
- The existing functions depend on the unique structure and set up of the product
- A 20 second delay is necessary to advance to the first check process after attenuator starts operating.







Load Type			
	230 V~	Incandescent Lights	2300 W
	230 V~	Halogen Lights	2300 W
	12VDC 24VDC	Conventional Transformator	1500 VA
	12VDC 24VDC	Electronic Transformer	1500W
	230 V~	Electronic Ballast	1000 W 50 mA max.
		Reducing	30 max.

Technical Features			
Supply Voltage	29V DC		
Power Loss	9 W		
Dimensions	4x17,5 mm		
Protection Class	IP 30		
Operation Temperature	0 °C →+45 °C		
Storage Temperature	-20°C →+70°C		
Electrical Connection	$1 \text{mm}^2 \rightarrow 10 \text{mm}^2 \boxed{\qquad}$ $1 \text{mm}^2 \rightarrow 6 \text{mm}^2 \boxed{\qquad}$		
Standards	NF EN 60669-1 NF EN 60669-2-1 EN 50090-2-2		



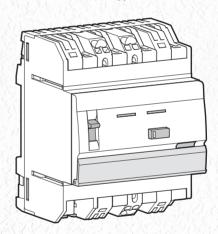
# Auto/Min/Max/ Manual switch Dimming mode override button Overheating display Short circuit and excessive load display Status of displays Local command button Physical addressing light button Overheating display Status of displays Local command button Physical addressing light button

Technical Features			
Supply Voltage	30V DC, 230V 50/60 Hz		
Busline Consumption	2,3 mA		
Power Loss	2,3 W		
Load free consumption	3 W		
Dimensions	4X17,5mm		
Protection Class	IP 30		
Operation Temperature	-5°C →+ 45°C		
Storage Temperature	- 25 °C → + 70 °C		
Electrical Connection	$0.75 \text{mm}^2 \rightarrow 2.5 \text{mm}^2$ 0.75 mm <sup>2</sup> $\rightarrow 2.5 \text{mm}^2$		
Standards	NF EN 60669-1 / NF EN 60669-2-1 EN 50090-2-2		

## Dimmer Actuator, 1 Channel 300W MSA1300-N

MSA 1600-N Modules; with the KNX 1 channel dimmer can dim 220V led, flourescent, incandescent and cfl lights using the smart system. They can drive 1000 W lights on 1 channel. These products are ideal for efficiently controlling compact flourescents and 220V LED lights with automatic load detection or manual setting. They are components of the KNX automation system. To ensure proper operation it is recommended that two different types of lights not be combined on the same outlet.

- 1 dimming channel controlled by KNX data path
- Display of channel status on product
- The product provides manual control of channel (with or without connected data path)
- Automatic detection of load type



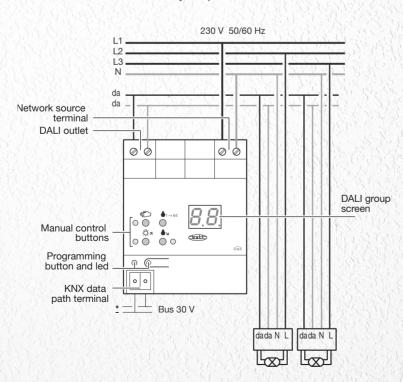
- The special functions provided by these products vary according to structure and set up. MSA 1600-N Modules; with the KNX 1 channel dimmer can dim 220V led, flourescent, incandescent and cfl lights using the smart system. They can drive 1000 W lights on 1 channel. These products are ideal for efficiently controlling compact fllourescents and 220V LED lights with automatic load detection or manual setting. They are components of the KNX automation system. To ensure proper operation it is recommended that two different types of lights not be combined on the same outlet.
- 1 dimmer channel controlled by KNX data path.
- Display of channel status on product.
- Manual control of channel provided by product (with or without a connected data path).
- · Automatic detection of load type.

# KNX/DALI Gateway MDG0001

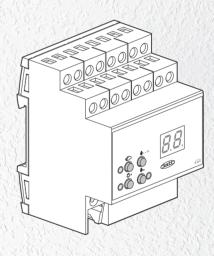
With the KNX DALI Gateway device it is possible to dim DALI ballast lights with a smart system. Up to 64 ballast can be controlled with a single device.

The KNX-DALI gateway MDG0001 enables DALI lighting systems to be interfaced with the KNX system.

- Control of 64 DALI device in maximum 32 groups
- DALI device status output (ie. brightness malfunction) with KNX
- Manual control of DALI groups
- Mandatory control
- Switching status and brightness level review in data path and manual control mode
- Central switching function
- Inactivation of function for all groups
- Separate ON and OFF delays
- Lighting application with early warning function
- Activating DALI with ETS entry
- Short Circuit Protection
- Excessive Load Protection
- Excessive Voltage Protection
- Possible to change a single operating DALI device without software
- Delivery status: it is possible to control DALI groups and partially operate with keypad
- •All DAL devices are controlled jointly.









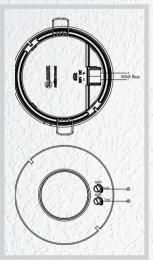
## Flush Mounted Ceiling Type Presence Detector MPR1102-F

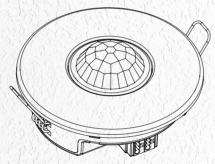
MPR11x product family is a device providing light control and regulation. MPR110x provides presence/absence information, light control according to presence status, light regulation enabling different lighting levels and controlling of HVAC systems as well as detecting slightest movements in the environment.

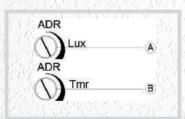
The sensor, which is used for evaluation of presence/absence status, differs according to models of MPR110x

Light measurement is made constantly and it can be used for reaching the targeted light level (set point) in the closest way by adjusting the artificial light sources. Regulation can be made by dimming or switching on/off multiple light sources.



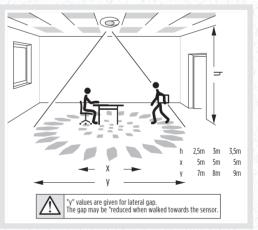




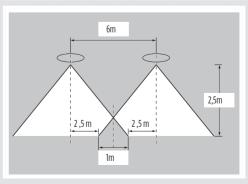


Technical Features					
Electrical Spe	cifications				
Supply Voltage	30V DC				
Current Consumption	8mA (max)				
Functional P	roperties				
Timing interval	1s18h				
Light intensity adjustment interval	0 65000 lux				
Detection range	9m*				
Ceiling height recommended for assembly	2,5m 3,5m				
Hole diameter required for assembly	Ø 80mm				
Environment					
Operating Temperature	-10 °C +45 °C				
Storage Temperature	-20 °C +60 °C				
Electrical Protection Class	II				
Mechanical Protection Class	IP20				

#### **Detection Areas**



#### Overlap

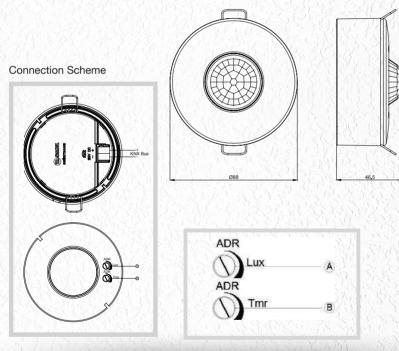


## Surface Mounted Ceiling Type Presence Detector MPR1102

MPR11x product family is a device providing light control and regulation. MPR110x provides presence/ absence information, light control according to presence status, light regulation enabling different lighting levels and controlling of HVAC systems as well as detecting slightest movements in the environment.

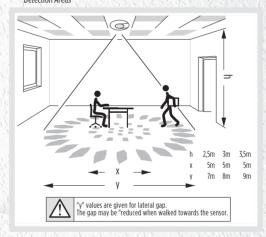
The sensor, which is used for evaluation of presence/absence status, differs according to models of MPR110x

Light measurement is made constantly and it can be used for reaching the targeted light level (set point) in the closest way by adjusting the artificial light sources. Regulation can be made by dimming or switching on/off multiple light sources.

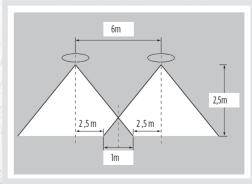


Technical Features				
Electrical Specifications				
Supply Voltage	30V DC			
Current Consumption	8mA (max)			
Electrical Spe	ecifications			
Timing interval	1s 18h			
Light intensity adjustment interval	0 65000 lux			
Detection range	9m*			
Ceiling height recommended for assembly	2,5m 3,5m			
Hole diameter required for assembly	Ø 80mm			
Environment				
Operating Temperature	-10 °C +45 °C			
Storage Temperature	-20 °C +60 °C			
Electrical Protection Class	II			
Mechanical Protection Class	IP20			





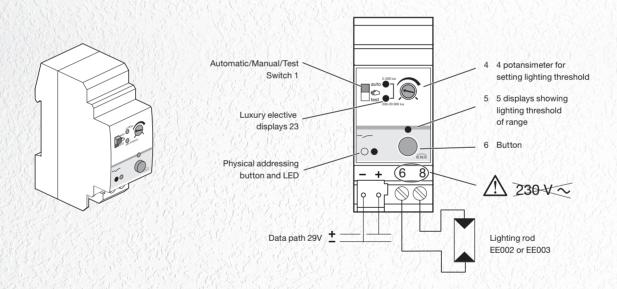


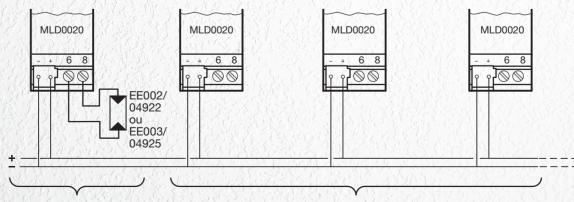


## Daylight Sensor 20kLux MLD0020



With the KNX daylight sensor, you can provide the optimum level of light to your spaces by measuring the brightness with the help of a prop that can be used outdoors. This product has been designed for the automatci control of indoor/outdoor lighting circuits (ON/OFF and decreasing controls) and curtains or shades. This light sensitive switch, which is connected with an external rod, measures natural light and controls circuits according to a threshold range set between 2 and 2000. To increase the number of channels a series of light sensitive switches can be lined up. In this case only a single rod is connected to one of the light sensitive switches.



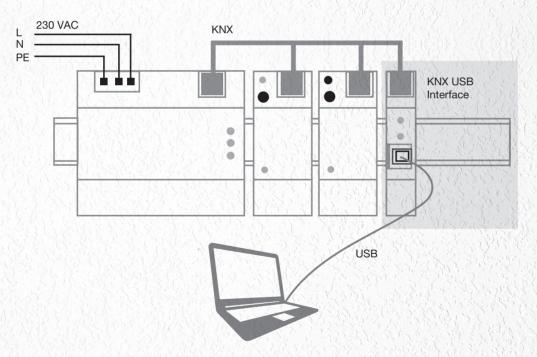


MLD0020: Unit with probe

MLD0020: TXA025 unit without probe

## USB Interface MUS0100

It is possible to program the KNX devices via the ETS program and to monitor line traffic with the USB interface. Easily installed with the attach-use feature without requiring a driver.



This interface is used to make a two way connection from the PC and KNX installation line. There is a galvanized separator to separate the USB connector from the KNX line.

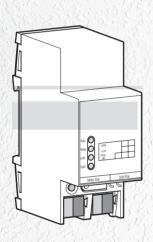
Supports ETS3 or more advanced software

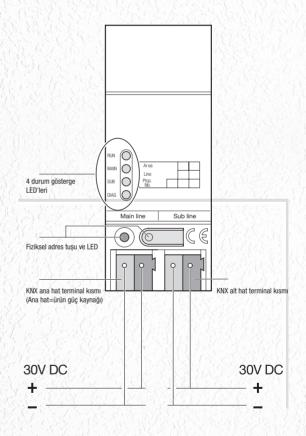
MAKELKNXUSB



# Line Coupler MLC0001

Line coupler devices are one of the basic elements of the KNX system. By using these devices lines to which up to 63 devices can be connected on each KNX connection can be created. Line coupler can create smart home systems comprised of up to 65,000 devices in total. Line coupler devices can also be used as repeaters on the same line when necessary. Line coupler devices filter traffic and prevent messages from going to unnecessary lines.





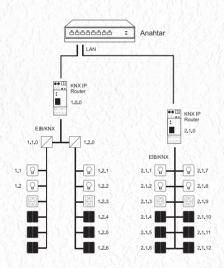
Supply Voltage	21-32 V D C
Main line current	6 mA
Sub line current	8 mA
IP	IP 20
All Measurements (2)	2x17,5 mm
Operation Temperature	-25°C →+45°C
Storage Temperature	-25°C →+70°C

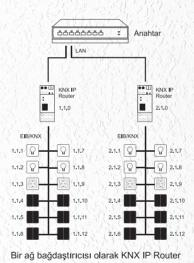
# IP Router MIP1000


The IP router allows you to open your smart buildings and homes to managing over the internet. Also tablets, touch panels and smart mobile devices enable access to the KNX system.

The IP Router transmits telegraphs between various lines over a fast LAN (IP) backbone. The KNX IP Router can also take the place of and RS232 or USB interface and be used as an interface to access the data path over IP. It has an external power source of between 12V and 24V or instead can be supplied over Power-over-Ethernet (IEEE 802.3af)







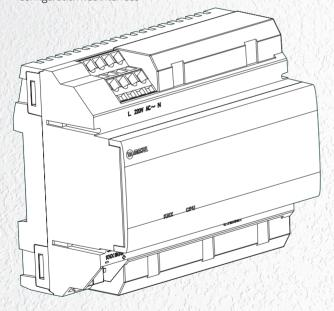


Supply Voltage	24 V DC
Output Voltage	30 V DC 640 mA
	TBTS/SELV/ZLVS
Power Draw	24 VA
Dimensions	2x17,5 mm
Operation Temperature	-5 °C → + 45 °C
Storage Temperature	-20°C →+70°C
Electrical Connection	0,75mm <sup>2</sup> → 2,5mm <sup>2</sup>
Electrical Collhection	0,75mm <sup>2</sup> → 2,5mm <sup>2</sup>



#### Technical Features

- Knx access over IP
- Secure communication with SSL
- Asterisk SIP server
- Smart home system web interface access
- Configuration web interface



## IP Control Unit KNXer

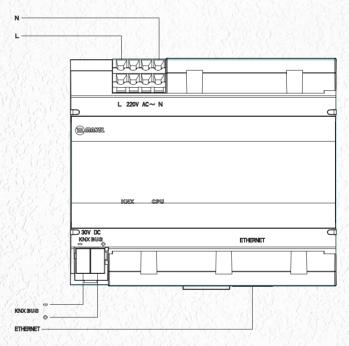
Knx mini home server is a gateway device that provides access to the Knx line over the internet/intranet. It is not a simple gateway, it is a mini server that contains modules like the SIP server and Web server that are necessary for home automation.

The server works compatibly with the Makel Smart Home Android application and allows IP based multiple connections. This enables knx access to android telephones and tablets.

It supports SSL protocol for IP communication and provides increased security by allowing users to assign an access password.

The Web server inside providesaccess to the Makel Smart Home Web interface.

This interface that is accessible over an internet browser can also access the smart home system with other non-android devices.



Supply Voltage	220V AC
Ethernet port	1 x
Knx port	1 x
Led (Knx and CPU activity)	2x
Operation Temperature	0 °C → 75 °C

## 10" Android Touch Sense Panel

You can greet people at the door and have video calls through the IP based Sense and video intercom in front of your building. When needed you can obtain services like taxi, daily cleaning and vale by communicating with reception over your touch Sense panel.

All of the scenarios you have set for exiting or entering your home can be started with a single touch. You can start the scenarios you choose at set times.

You can set the active time for the cooling-heating processes in your home with air conditioning solutions.

You can check the vrv, split air conditioning, floor heating, radiator, combi., etc. in your home and see the status information.

With the alarm system and security detectors that are integrated in your touch Sense panel you can maintain your flat's security.

You can adjust your lighting by controlling all of the lighting products in your home with a single touch Sense panel.

You can see a graphic report of your power expenditures.

You can integrate the multimedia products in your home with the system and control them over the panel.



NETWORK	Technology	No cellular connectivity
LAUNCH	Announced	2014, June
	Status	Available Released 2014, June
BODY _	Dimensions	257.5 x 178.4 x 9.9 mm (10.14 x 7.02 x 0.39 in)
	Weight	550 g (1.21 lb)
	SIM	No - Optional mobile dock with standard QWERTY keyboard and trackpad
DISPLAY	Type	IPS LCD capacitive touchscreen, 16M colors
	Size	10.1 inches (-64.4% screen-to-body ratio)
	Resolution	800 x 1280 pixels (-149 ppi pixel density)
	Multitouch	Yes, up to 10 fingers
PLATFORM _	os	Android OS, v4.4.2 (KitKat)
	Chipset	Intel Atom Z3745
	CPU	Quad-core 1.86 GHz
	GPU	Intel Gen 7 (Ivy Bridge)
MEMORY _	Card slot	microSD, up to 64 GB
	Internal	8/16 GB, 1 GB RAM
CAMERA	Primary	2 MP, 1600 x 1200 pixels
	Features	Geo-tagging
	Video	Yes /
	Secondary	VGA

SOUND	Alert types	Vibration: MP3, WAV ringtones
13/2/2015	Loudspeaker	Yes, with stereo speakers
	3.5mm jack	Yes
COMMS	WLAN	Wi-Fi 802,11 a/b/g/n, dual-band
	Bluetooth	V4.0
	GPS STATE	Yes, with GLONASS
	Radio	No ne de la Roya de la Roya
	USB	microUSB v2.0, USB Host
FEATURES	Sensors	Accelerometer, compass
	Messaging	Email, Push Mail, IM
	Browser	HTML ON THE AND THE AN
	Java	"No
		MP3/WAV/WMA/AAC player
		MP4/H.264 player
		Document viewer
	\$ 5 5 1 7 1 1 1 1 1 1 1 1 1 1 1 1 1 1 1 1	Photo viewer/editor
		Voice memo"
BATTERY		Non-removable Li-Po battery (19 Wh
	Stand-by	2 70 6 70 6 70 50
	Talk time	Up to 9h 30min (multimedia)
MISC	Colors	Black, White

## **SMARTHOME**



**INTELLIGENT BUILDING AUTOMATION SYSTEMS** 

## REFERENCES



KARTAL REGIONAL COURTS OF JUSTICE - ISTANBUL



**BEYOGLU MUNICIPALITY - ISTANBUL** 



SARIYER PUBLIC HOSPITAL - ISTANBUL



TEKIRDAG PALACE OF JUSTICE - TEKIRDAG



KÖY ZEKERIYAKOY - ISTANBUL



CANAKKALE JUSTICE PALACE - CANAKKALE



ELYSIUM SOUL BEYOĞLU - ISTANBUL



OFTON BOMONTI ELYSIUM ART - ISTANBUL



PRIME ISTANBUL RESIDENCE - MERCURE OTEL - ISTANBUL



PULLMAN HOTEL CONGRESS CENTER - ISTANBUL



PRESSIDENCY OF REPUBLIC OF TURKEY HUBER MANSION - ISTANBUL



TÜYAP PALACE 2.nd STAGE - ISTANBUL



MADAM KATRIN MANSIONS CESME DALYAN - IZMIR



AKSARAY PUBLIC HOSPITAL - AKSARAY



EGE HOUSES - MUGLA



FLOWER HOUSES MAVI YAKA - IZMIR



OZPINARLAR OFFICE BUILDING - ANTALYA



EMTAN PRESTIGE - KIBRIS



PERA GUMUSLUK HOUSES - BODRUM



MIDTOWN AVM - MUGLA



CEZERI YESIL TECHNOLOGY VOCATIONAL AND TECHNICAL ANATOLIAN HIGH SCHOOL - ANKARA



SEDEF SHIPYARD TUZLA - ISTANBUL



LATA SUNSET - DENIZLI



BOLU COURTHOUSE - BOLU



DEMIRCIOGLUPARK HOTEL - MUGLA



ERDEMLI PALACE OF JUSTICE - MERSIN



**GUNCUOGLU CONSTRUCTION - DENIZLI** 



HAS CONSTRUCTION - MUGLA



MERCEDES MENGERLER ETILER-ISTANBUL



NIGDE COURT HOUSE - NIGDE



ORANIO HOMES - MUGLA



UINTERNATIONAL STRATEGICAL RESEARCHES INSTITUTION - ISTANBUL



OPTIMAR CADDE - MUGLA



BASARAN CONSTRUCTION - ISTANBUL



UNALLAR CONSTRUCTIONT - ANTALYA



KELES CONSTRUCTION - DEFNE APARTMENT BUILDING - ISTANBUL



FERSAH CONSTRUCTION - HORIZONTAL TOWER PROJECT - IZMIR











Makel Elektrik Malzemeleri San. ve Tic. A.Ş. Osmangazi Mah. Mareşal Fevzi Çakmak Cad. No:38 Kıraç - 34522 Esenyurt - İSTANBUL Tel: +90 212. 689 50 50 (pbx) Fax: +90 212. 689 50 61 www.makel.com.tr









www.makelsmarthome.com.tr info@makelsmarthome.com.tr



MakelSirketlerGrubu 🔰 / MakelSirketler 👩 / MakelSirketlerGrubu



